

555 Court St NE, Suite 5230, Salem, OR 97301 | 503-588-2424 PH 503-566-3933 FAX | **Cherriots.org** 

## Salem Area Mass Transit District

## **BOARD OF DIRECTORS MEETING**

Thursday, August 23, 2018 at 6:30 PM

Courthouse Square – Senator Hearing Room 555 Court Street NE, Salem, Oregon 97301

## **AGENDA**

- A. CALL TO ORDER & NOTE OF ATTENDANCE
- **B. PLEDGE OF ALLEGIANCE** Board Treasurer Colleen Busch (Subdistrict #2)
- C. "SAFETY MOMENT," ANNOUNCEMENTS & CHANGES TO AGENDA
- D. PRESENTATION -
  - 1. Portland Business Journal's Healthiest Employers of Oregon Recognition presented to the Board by Michiel Majors, Safety & Loss Specialist

#### E. PUBLIC COMMENT

Time is designated at each Board meeting for members of the public to testify on any items of Board business, being limited to three minutes.

### F. CONSENT CALENDAR

Items on the Consent Calendar are considered routine and are adopted as a group by a single motion unless a Board member requests to withdraw an item. Action on items pulled for discussion will be deferred until after adoption of the Consent Calendar.

1.	<u> Ap</u>	<u>proval of Minutes</u>
	a.	Minutes of the July 26, 2018 Board Work

- **a.** Minutes of the July 26, 2018 Board Work Session ...... **1**
- 2. Routine Business None
- G. ITEMS DEFERRED FROM THE CONSENT CALENDAR

### H. ACTION ITEMS

1. Adoption of the Revised Strategic Plan ...... SUPPLEMENT

Salem Area Mass Transit District Board of Directors Meeting Agenda July 26, 2018 Page 2

	2.	Appointments for Chair and Vice-Chair	17
I.	INI	FORMATIONAL REPORTS	
	1.	TripChoice – Fourth Quarter / Year End Report	19
	2.	September Service Change Briefing	25
	3.	Performance – Fourth Quarter Report	27
	4.	Receive and Review the Board of Directors Best Practices Self-Assessment	41
J.	GE	NERAL MANAGER'S REPORT	
K.	во	ARD OF DIRECTORS REPORTS	49
	cor	is is the opportunity for Board members to report on citizen communications, mmittee and meeting participation, or special projects they are participating in as a presentatives of the District.	

# L. ADJOURNMENT

### Next Regular Board Meeting Date: Thursday, September 27, 2018

This is an open and public meeting in a place accessible to people with disabilities. For individuals who need the assistance of Interpreters for sign language or for languages other than English to participate in the meeting, please contact the Clerk of the Board at least two business days prior to the meeting - by phone at 503-588-2424. (For individuals with a hearing impairment, please call the Oregon Telecommunications Service, 711.) Office hours are Monday-Friday from 8:00 AM to 5:00 PM.

For an electronic copy of the Board meeting agenda packet, go to www.cherriots.org/board. Regular Board meetings are televised on Channel 21; and can be viewed at any time on CCTV's website - <a href="https://www.cctvsalem.org/all">https://www.cctvsalem.org/all</a>.

Esta es una reunión abierta y pública en un lugar accesible para personas con discapacidades. Para las personas que necesiten la asistencia de intérpretes para el lenguaje de señas o para idiomas distintos al inglés para participar en la reunión, comuníquese con el secretario de la Junta al menos dos días hábiles antes de la reunión, por teléfono al 503-588-2424. (Para personas con impedimentos auditivos, llame al Servicio de Telecomunicaciones de Oregón, 711.) El horario de atención es de lunes a viernes de 8:00 a.m. a 5:00 p.m.

Para obtener una copia electrónica del paquete de la agenda de la reunión de la Junta, vaya a www.cherriots.org/board. Las reuniones regulares de la Junta se televisan en el Canal 21; y puede verse en cualquier momento en el sitio web de CCTV: <a href="https://www.cctvsalem.org/all">https://www.cctvsalem.org/all</a>.



# Salem Area Mass Transit District Board of Directors

#### ~ WORK SESSION ~

June 26, 2018

Courthouse Square – Senator Hearing Room 555 Court Street NE, Salem, Oregon 97301

## **MINUTES**

PRESENT: President Robert Krebs; Steve Evans, Kathy Lincoln, Marcia Kelley and Doug

**Board** Rodgers; **ABSENT**: Directors Jerry Thompson and Colleen Busch

Staff Allan Pollock, General Manager; David Trimble, Chief Operating Officer; Patricia

Feeny, Director of Communication; Paula Dixon, Director of Administration; Steve Dickey, Director of Transportation Development; Al McCoy, Director of Finance/CFO;

Chip Colby, Information Technology Manager; Linda Galeazzi, Executive Assistant

**Guests** David Beem, citizen

1. CALL TO ORDER 5:30 PM

President Bob Krebs called the work session to order at 5:30 p.m. Mr. Pollock announced that they would begin the meeting with a "Safety Moment." He said it was important for people to remember to hydrate, hydrate in the hot weather.

### 2. DISCUSSION

## a. South Salem Transit Center Update

5:33 PM

**Staff report:** Pages 1-2 of the agenda.

**Presenter:** Steve Dickey, Director of Transportation Development

Mr. Dickey reviewed the history of the South Salem Transit Center project. Presently, the District's legal counsel is negotiating with legal counsel for Walmart's to purchase a portion of the property owned by Walmart along Commercial Street and Baxter Road. The District is waiting for concurrence from the Federal Transit Administration. With FTA approval, a formal offer will be made to purchase the property in the late summer 2018. Walmart will have 40 days to accept the offer.

Director Evans asked about the flow of buses entering the Walmart parking lot and whether parking will be affected. Mr. Dickey stated that the preliminary design shows that the buses will drive in to the parking lot from Commercial Street. There should be no impact on the Walmart parking lot.

Director Rodgers asked if the Walmart property was the only viable spot. Mr. Dickey reviewed the criteria that was used for site recommendations in 2008. There were twelve potential sites narrowed to three. The preferred area of consideration was moved further south to accommodate future growth in the southern part of Salem and to allow for possible intercommunity transit connections.

Follow-up: Director Kelley was concerned about the traffic in the Walmart complex

to get to the other businesses and asked that staff look at that. There are

no stop signs to control traffic in the parking lot.

## b. Draft Strategic Plan Presentation

5:48 PM

**Staff report:** Pages 3-16 of the agenda **Presenter:** Allan Pollock, General Manager

Mr. Pollock asked for feedback on a draft of the updated Strategic Plan.

Director Kelley recommended that there be a written message from the President of the Board in the Plan; an acknowledgement of the fact the Board spends a great deal of time forming policy. She recommended that the funding the District was awarded through the Statewide Transportation Improvement Fund should be referred to in the future tense, in the first paragraph (on page WS-11 of the agenda.)

Director Evans said the Strategic Plan does not speak to community involvement and recommended that the Plan acknowledge community engagement through the three Board-appointed committees.

Director Rodgers did not see an invitation in the Plan to get people involved. Mr. Pollock stated that this was done in the Communication Plan.

Follow-up:

Board members will email Mr. Pollock with other feedback and changes they would like to see incorporated in to the draft Strategic Plan. The Strategic Plan will be brought back to the Board at their August 13<sup>th</sup> work session for a final review. The Board will adopt the Strategic Plan at the August 23<sup>rd</sup> Board meeting.

## c. Service Enhancement - STIF Advisory Committee Update

5:57 PM

Staff report: Verbal

Presenter: Allan Pollock, General Manager

Mr. Pollock reported that the Statewide Transportation Improvement Fund Advisory Committee will have its kick-off meeting on Wednesday, August 1<sup>st</sup> from 5:00-7:00 p.m. The committee will initially meet several times to form their recommendations for projects to submit to the Board for approval at the October board meeting. Applications

for funding of these projects are to be submitted in November in accordance with the timeline established by ODOT for approval in April or May 2019.

Mr. Pollock advised that the STIF Advisory Committee has eight members; the Board recommended that there be 11 members and the statute states that the committee has to have seven members. One key area missing on the committee is a member meeting the low-income criteria. Staff has an application in process for people interested in applying for membership who meet one or more of the criteria listed.

Follow-up: Mr. Pollock will follow-up with ODOT on a more defined meaning of the

low-income criteria for the committee.

## 3. GENERAL MANAGER COMMENTS

6:03 PM

**Staff report:** Pages 17-20 of the agenda **Presenter:** Allan Pollock, General Manager

Board members reviewed the Board's calendar of scheduled meetings and events, and a draft of upcoming agenda items for Board review or action.

## 4. WORK SESSION ADJOURNED

6:05 PM

Submitted and Recorded by: Linda Galeazzi Executive Assistant/Clerk of the Board

~ 4 ~	
-------	--



## Salem Area Mass Transit District BOARD OF DIRECTORS

July 26, 2018

## **Index of Board Actions**

<u>Action</u>	<u>Page</u>
Moved to approve the Consent Calendar:	3
Moved to approve the reappointments of citizen members Michael De Blasi and Bill Holmstrom to the Budget Committee for a three-year term that ends June 30, 2021.	3
Moved to accept the Preliminary Annual End-of-Year FY2018 Financial Report as presented.	4

Regular Board meetings are video recorded and are available for viewing on the CCTV website at <a href="https://www.cctvsalem.org">www.cctvsalem.org</a>.



### Salem Area Mass Transit District

### **BOARD OF DIRECTORS MEETING**

July 26, 2018 Courthouse Square – Senator Hearing Room 555 Court Street NE, Salem, Oregon 97301

### **MINUTES**

PRESENT Board	President Robert Krebs; Directors Doug Rodgers, Kathy Lincoln, Marcia Kelley, and Steve Evans <b>ABSENT</b> : Directors Colleen Busch and Jerry Thompson
Staff	Allan Pollock, General Manager; David Trimble, Chief Operating Officer; Paula Dixon, Director of Administration; Al McCoy, Director of Finance/CFO; Steve Dickey, Director of Transportation Development; Patricia Feeny, Director of Communication; Chip Colby, Information Technology Manager; Linda Galeazzi, Executive Assistant; Ben Fetherston, SAMTD Legal Counsel
Guests	Citizen, David Beem

### A. CALL TO ORDER AND NOTE OF ATTENDANCE

6:30 PM

President Krebs called the meeting to order. A quorum was present.

**B. PLEDGE OF ALLEGIANCE** led by Vice President Steve Evans

### C. ANNOUNCEMENTS AND CHANGES TO THE AGENDA

President Krebs sent greeting out to Director Jerry Thompson on behalf of the Board, wishing him a speedy recovery.

**D. PRESENTATION** - None

### E. PUBLIC COMMENT

David Beem - Address on File

Mr. Beem said that lots of individuals with disabilities rely on public transportation to get around. He asked the Board to include transit service to local dances, the Salem Art Fair, and the Oregon State Fair.

### F. CONSENT CALENDAR

6:34 PM

Items on the Consent Calendar are considered routine and are adopted as a group by a single motion unless a Board member requests to withdraw an item.



Moved to approve the Consent Calendar:

1. Approval of Minutes

a. June 11, 2018 Special Board Meetingb. June 11, 2018 Board Work Session

c. June 28, 2018 Special Meeting/Executive Session

d. June 28, 2018 Board of Directors Meeting

2. Routine Business - None

Motion by: Director Marcia Kelley
Second: Director Doug Rodgers

Discussion: No items were deferred from the Consent Calendar.

Vote: Motion passed (Krebs, Evans, Kelley, Rodgers, Lincoln)

Absent: Busch and Thompson

## G. Items Deferred From The Consent Calendar - None

### H. ACTION ITEMS

1. Budget Committee Appointments for Subdistricts 2 and 4 6:35 PM

**Staff report:** Pages 15-18 in the agenda

Presenter: President Bob Krebs

The terms of service on the Budget Committee for citizen members Michael De Blasi and Bill Holmstrom ended on June 30, 2018. These individuals agreed to serve another three year term on the Budget Committee ending June 30, 2021. Director Colleen Busch, representing Subdistrict #2, recommended the reappointment of Michael De Blasi. Director Doug Rodgers, representing Subdistrict #4, recommended the reappointment of Bill Holmstrom.

Moved to approve the reappointments of citizen members Michael

De Blasi and Bill Holmstrom to the Budget Committee for a three-

year term that ends June 30, 2021.

Motion by: Director Kathy Lincoln Second: Director Steve Evans

Vote: Motion passed (Krebs, Evans, Kelley, Rodgers, Lincoln)

Absent: Busch and Thompson

## 2. Accept Preliminary Annual End-of-Year FY2018 Financial Report 6:37 PM

Staff report: Supplemental Agenda (pages 1-11)
Presenter: Al McCoy, Director of Finance / CFO

District staff prepared a financial report with preliminary results for the previous year available to the Board in compliance with the timeframe established by the State of Oregon. Audited reports will be prepared when the independent audit work has been



completed. The District's fiscal year ended June 30, 2018. Because this is an early preliminary look at FY18, some transactions and adjustments have not yet been made. These items include depreciation of assets, year-end accruals for vacation and sick leave and last five days of payroll, year-end revenue accruals, and various expense adjustments.

Moved to accept the Preliminary Annual End-of-Year FY2018

Financial Report as presented.

Motion by: Director Marcia Kelley
Second: Director Kathy Lincoln

Vote: Motion passed (Krebs, Evans, Kelley, Rodgers, Lincoln)

Absent: Busch and Thompson

### I. INFORMATION ITEMS - None

## J. GENERAL MANAGER'S REPORT

6:44 PM

Mr. Pollock announced that Cherriots was selected by the *Portland Business Journal* as one of the top 10 Healthiest Employers in Oregon in a category for *100-499 Employee Size Companies*. Cherriots will be recognized at the HR Summit and Healthiest Employers of Oregon event next month where they will announce the number one winners. In addition, Regence Health recorded a video with Cherriots employees called "Member Spotlight" that focused on Cherriots successful wellness program.

Mr. Pollock also reported that he completed a field visit with ODOTs Public Transportation Advisory Committee (PTAC) in Klamath Falls. He attended the American Public Transportation Association's (APTA) Mobility Summit in Washington D.C. While there, he was able to meet with the staff of three representatives from Oregon. He attended APTAs annual planning meeting with the Small Operations Committee as the Vice-Chair. Next year, he will chair the committee and with that will have a seat on the Executive Committee. He will be on vacation in August and David Trimble will serve as the General Manager Pro Tempore.

## K. BOARD OF DIRECTORS REPORTS

6:49 PM

Board members reported on citizen communications, committee and meeting participation, an on special projects they were involved in as a representative of the District; both verbally and in writing.

President Krebs announced that there will be some service changes coming on September 4 at Chemeketa Community College and in South Salem on Route #11.

CHERRIOTS

Director Lincoln reported that the SKATS Policy Committee approved a letter to the District that clarified the intent of several funding streams, awarded in separate cycles of the Transportation Improvement Program (TIP) to the District, was to be an integrated system of purchases for the District's ITS (Intelligent Transportation System) upgrades.

Director Rodgers attended the planning session hosted by the North Lancaster Neighborhood Association at Brown Road Park where he had an opportunity to talk about Cherriots.

L.	MEETING ADJOURNED	6:58 PM
	Respectfully submitted,	
	Robert Krebs, President	



## **BOARD MEETING MEMO**

Agenda Item F.2.b

**To:** Board of Directors

**From:** Linda Galeazzi, Executive Assistant

**Thru:** Allan Pollock, General Manager

**Date:** August 23, 2018

**Subject:** Appoint Member to the STIF Advisory Committee

### **ISSUE**

Shall the Board appoint Sandra Hernandez-Lomeli to the Statewide Transportation Improvement Fund Advisory Committee (STIFAC)?

### **BACKGROUND AND FINDINGS**

The STIFAC is a newly appointed committee of the Board in compliance with State rules adopted in 2018 as a result of the passage of House Bill 2017 for a new statewide transportation funding package. Members of the STIFAC must meet any one or more of the qualifications identified in Article II, Section 2 of the STIFAC Bylaws at the time of their appointment and for the duration of their term. The criteria met for members of the STIFAC is shown in Attachment A. Members are appointed by the Board to serve a term of two years from July 1 to June 30.

Sandra Hernandez-Lomeli, Director of the Latinos Unidos Siempre at Mano-A-Mano is willing to serve as a member of the STIFAC. Ms. Hernandez-Lomeli is also the current Land-Use Chair of the Northgate Neighborhood Association, and is a transit user. She stated in her application [on file] that her priority as a member of the STIFAC will be to advocate for longer service hours, the youth pass, affordable/fixed services for low income communities, and better outreach to people with disabilities.

## **FISCAL IMPACT**

None

### **RECOMMENDATION**

Director Steve Evans met with Ms. Hernandez-Lomeli to discuss the role of the STIFAC and the criteria for membership. Director Evans recommends that the Board appoint Ms. Hernandez-Lomeli to the STIFAC for a term of two-years ending June 30, 2020.

### **PROPOSED MOTION**

I move to appoint Sandra Hernandez-Lomeli to the Statewide Transportation Improvement Fund Advisory Committee for a term ending June 30, 2020.

## **ATTACHMENT A**


## Statewide Transportation Improvement Fund Advisory Committee

### MEMBERSHIP REPRESENTATION

	/:	Late La	ding	<u> </u>	tir will	nisor Ro			rhout He	mandel,	orteil	Citeria Met	•
CRITERIA REPRESENTING:		X9.	Hy.	Mo	Mc	\ \60	86 VQ		\\\\\\\\\\\\\\\\\\\\\\\\\\\\\\\\\\\\\\	//0	<u> </u>	Citte	
Bicycle and pedestrian advocates	1		1									2	
Educational institutions						1						1	
Employers							1					1	
Environmental advocates						1						1	
Individuals age 65 and older		1						1				2	
Local governments, including land use planners		1		1		1	1		1			5	
Low-income individuals*		1							1			2	
Major destinations for users of public transit					1							1	
Neighboring public transportation service providers												0	
Non-profit entities which provide public transportation services												0	
People with disabilities		1										1	
People with limited English proficiency									1			1	
Public Transportation Service Providers							1					1	
Social and human service providers					1			1	1			3	
Social equity advocates								1	1			2	
Transit users			1		1				1			3	
Transit users who depend on transit for accomplishing daily activities		1	1			1						3	

# Statewide Transportation Improvement Fund Advisory Committee ROSTER

First Name	Last Name	E-mail Address	Phone	Company	Job Title	City
Rebecca "Becky"	Gilliam	becky@saferoutespartnership.org	503-949-0387	Safe Routes to School	Pacific NW Regional Policy Manager	Silverton
Ron	Harding	Rharding@aumsville.us		City of Aumsville	City Administrator	Salem
Chris	Havel	Chris@thehavels.com	503-871-8264		Transit User	Salem
Kathy	Martin-Willis	kmartinwillis@yahoo.com	503-949-9157	City of Independence	City Councilor	Independence
Glen	Morrison	glen.morrison@salemhealth.org	503-990-8959	Salem Health	Senior Epic Analyst	Salem
Tim	Rogers	tim.rogers@chemeketa.edu	503-399-5052	Chemeketa Community College	Associate VP/CIO	Salem
Jim	Row	jim.row@ci.woodburn.or.us	503-982-5265	Woodburn Transit	Assistant City Administrator	Woodburn
Sandra	Hernandez- Lomeli	sandra.herlom@gmail.com	503-290-9184	Latinos Unidos Siempre	Director	Salem
Jim	Seymour	jseymour@ccswu.org	503-856-7001	Community Catholic Services	Executive Director	Keizer





## **BOARD MEETING MEMO**

Agenda Item H.1

## SUPPLEMENT TO AGENDA

**To:** Board of Directors

**From:** Patricia Feeny, Director of Communication

**Thru:** Allan Pollock, General Manager

**Date:** August 23, 2018

**Subject:** Adoption of the Strategic Plan

### **ISSUE**

Shall the Board adopt the revised Strategic Plan?

## BACKGROUND AND FINDINGS

The Salem Area Mass Transit District's Strategic Plan serves as a decision-making and planning guide for the Board of Directors and staff. This is a living document that is revised to reflect organizational changes and additional goals.

The Board began discussing revisions to the Strategic Plan at its planning retreat in February 2017. As part of their discussion, the directors considered the District's strengths, weaknesses, threats, and opportunities. They discussed their goals for the District and how to achieve those goals through formal partnerships and with community support; regional service; customer education and customer focused human capital; expanded travel and supportive infrastructure.

The Board continued its discussion at the March 2017 work session with a review of the District's Strategic Priorities. Director Kathy Lincoln recommended that the goal of environmental sustainability be added as a strategic pillar. It is now included in this document formally as "Be an Environmentally Responsible Organization."

The retreat and subsequent discussions, the review of drafts with feedback and input from the Board and Senior Leadership Team, culminated in the body of work contained in the final Strategic Plan document provided to you under a separate cover.

## FINANCIAL IMPACT

None

## **RECOMMENDATION**

Staff recommends that the Board adopt the revised Strategic Plan.

## **PROPOSED MOTION**

I move that the Board adopt the revised Strategic Plan.

# CHERRIOTS



# **STRATEGIC PLAN**

August 2018



# This Strategic Plan tells the Cherriots story.

For the Board of Directors, the plan serves as a guide for decision making and planning for the future.

The plan also informs our community partners, stakeholders, and the general public about the District's goals and objectives.

While providing an overview of the District's operations, services, and programs, the plan translates the words of the Cherriots guiding principles – vision, mission, and values – into actions.

We have a vision and a mission and we know where we want to go – this is how we get there.

# This plan is divided into these sections:

- 1. Leadership Message
- 2. Guiding Principles
- 3. Strategic Priorities
- **4.** Connecting People With Places: Looking Ahead
- **5.** Board of Directors and Executive Leadership

Cherriots Board of Directors and the Executive Leadership Team meet annually to review the Strategic Plan, with attendant work plan, and update as appropriate.



Dear Friends of Cherriots:

For Oregon, this is an exciting and momentous time for public transportation.

In 2017, the state Legislature established a new dedicated source of funding for expanding public transportation service. Keep Oregon Moving, HB 2017, changes the transit landscape in our state. This is a historic, once in a generation investment in Oregon's transportation system that will pay dividends for decades to come.

Most notably for us, the additional funding better positions Cherriots to help transform the region. Our vision is to make a positive difference by enhancing community livability through innovative and sustainable regional transportation options. We will live our vision by adding new service during the next several years, including weekend, later evening and holidays; working with employers to grow the Group Pass Program; developing a plan for a youth bus pass program; and establishing programs that ensure our sustainable business and service delivery practices.

Equally important, the Mid-Willamette Valley needs a strong and robust Cherriots that is a partner in economic growth for the region. We do that by increasing access to jobs, shopping, and educational opportunities. We do that by providing businesses with access to a larger workforce. And we do that by assuring people that they will be able to access recreational, social, and faith-based activities, without the need of a car.

This plan identifies the strategic priorities and goals that support the District's vision, mission, values, and its brand promise to deliver a world-class customer experience. It identifies the actions, based on the community's desires for enhanced public transportation, we will be taking during the next several years.

The Board will use this document to guide its decision-making and its work with community partners to improve community livability in the Mid-Willamette Valley.

Sincerely,

Robert Krebs President Allan Pollock General Manager

Supplement [5]



A strong public transit system is the backbone for environmentally friendly and economically thriving communities. The Cherriots vision, mission, and values represent the guiding principles for long-range transit planning.

## **Vision**

Making a positive difference by enhancing community livability through innovative, sustainable regional transportation options

## **Mission**

Connecting people with places through safe, friendly, and reliable public transportation services

## **Values**

**Safety** – We emphasize safety, providing safe, secure, and clean public areas and work sites.

**Service Excellence** – We serve the public, each other, and our community partners with friendliness, courtesy, empathy, respect, and dignity. We recognize that our customers, internal and external, are why we exist, and we take pride in the positive impact we make in their daily lives.

**Communication** – We promote an open and respectful culture that values candor. Cherriots listens to its customers, community partners, and employees, actively engaging them in conversations.

**Innovation** – We encourage and respect new ideas from employees, partners and the public. The District embraces innovation, new environmentally responsible technology, and best practices.

**Accountability** – We hold ourselves accountable as stewards of public funds, community trust, and the environment. Cherriots will honor this commitment with transparency, honesty, and integrity.

Supplement [6]



The Cherriots strategic plan has five priorities that reflect how the District realizes and practices its vision, mission, and values.

# Provide an Exceptional Customer Experience

The foundation of an exceptional customer experience is to receive a safe, friendly, and reliable ride. Cherriots will focus on the fundamentals. The District will provide clean and accessible bus stops, deliver reliable bus service, and assure customers can easily access the information they need in-person from customer service staff or online at **Cherriots.org**.

Cherriots continually looks for ways to attract new customers and expand the availability of public transit. To improve the customer experience, Cherriots will implement new technologies and strategies, including an electronic fare system and real-time bus tracking with computer-aided dispatch and automatic vehicle location (CAD/AVL).

Targeted outreach campaigns will make potential Cherriots customers aware of the advantages of public transit and that it is an attractive alternative to personal vehicles.

# Team Cherriots: Culture of Excellence

There's the "Nordstrom Way," the "Ritz-Carlton Way," and the "Southwest Airlines Way." Cherriots is committed to attaining a similar reputation for service excellence the Cherriots Way: Every Interaction, Every Customer, Every Day.

The culture of excellence mindset will extend to all community members, stakeholders, and fellow employees. Everyone on Team Cherriots will intuitively know their responsibilities for supporting a positive experience for both internal and external customers. Rather than "just doing a job," their work will be purposeful and meaningful because they are living the brand promise to deliver a world-class customer experience.

As an employer of choice, Cherriots fosters a culture where people feel valued, trusted, and heard in an environment where they know they can make a difference. By practicing servant leadership, Cherriots ensures its employees feel good about working for the District and want to continue to work here.

## **Enhance Community Engagement**

Good relationships with community partners are essential. Cherriots cannot respond to changing transit needs without the public's participation and confidence.

Cherriots will continue to build positive relationships with organizations, individuals, neighborhoods, decision-makers, businesses, and others. These relationships, both formal and informal, are the essential building blocks for effective transit growth. Building public trust and building understanding of the value of Cherriots is key to growing and delivering a robust public transit system.

Cherriots, as a taxpayer-funded special district, encourages public participation and is committed to transparency. Cherriots and the Board receive guidance and advice from three external committees: Special Transportation Fund Advisory Committee, Citizens Advisory Committee, and Statewide Transportation Improvement Fund Advisory Committee.

The District will make good-faith efforts to keep the public informed with timely, accurate, and engaging communication. Cherriots has developed and is now executing a Community Communication Plan. The District also has formalized its public outreach mobilization plan, which assigns specific roles and responsibilities to the Board and Senior Leadership Team.

## **Ensure Organizational Viability**

Enhancing community livability with transportation services is a long-term ambition that requires responsible growth and costeffective operations. Through its actions, Cherriots will demonstrate that it's a good steward of financial, capital, and human resources. Building public trust and understanding of the value of Cherriots is key to Whether it's maintaining a balanced budget, planning for future facility needs or investing in workforce development, Cherriots will continue to look ahead and adjust its strategy. The organization will meet community needs with cost-effective services.

## Be an Environmentally **Responsible Organization**

Riding the bus is one of the easiest ways to go green. A bus emits an estimated 33 percent lower greenhouse gas emissions per passenger mile than the average single occupancy vehicle. But Cherriots is going a step further by improving the sustainability of its daily, in-house operations.

Cherriots has committed to the American Public Transportation Association's core sustainability principles: make sustainability a strategic objective; identify a sustainability champion; establish an employee outreach program; and conduct a sustainability inventory.

Because of its commitment to sustainable business practices, Marion County recognized Cherriots as an EarthWISE Certified Business and honored us with a Mid-Valley Green Award.

District plans call for documenting current sustainable practices and developing policies for sustainable products and services purchasing.

Cherriots formed a Sustainability Committee and its members established a purpose statement: To create a culture of environmental stewardship and promote sustainability in the community we serve by the incorporation of sustainable concepts into all functions of District activities. Cherriots will continue to investigate ways to improve the energy efficiency of its transit facilities and vehicles. The District also will establish a Board-adopted environmental sustainability policy statement.

growing and delivering a robust public trans upplement [8] system.



## Cherriots will soon change the region's public transit service for the better.

Thanks to the state transportation package, Oregon House Bill 2017, Cherriots has a new funding source through a statewide employee payroll tax that took effect July 1, 2018. The funding allows Cherriots to significantly expand its service, including weekend, holiday and later evening.

# Gearing-up with new buses and technology

Cherriots has recently placed more than \$8.4 million in orders for new buses. It's the District's largest equipment purchase in 15 years. The new buses, which are replacing vehicles driven past their recommended useful life, are expected to improve the fleet's reliability and on-time performance.

Before beginning any vehicle purchase process, SAMTD staff meets with the District's stakeholders to analyze vehicle needs. During the analysis, staff considers low and no emissions vehicles as additions to the fleet to ensure alignment with the District's commitment to being an environmentally responsible organization.

Twenty new, 40-foot-long and 35-foot-long buses for Cherriots fixed-route service are expected to arrive in time for the launch of expanded service in 2019. In addition, Cherriots purchased five new vehicles for its Cherriots LIFT service, and three new buses for Cherriots Regional.

Cherriots customers can look forward to several technology upgrades that will improve their transit experience: the first step is computeraided dispatch and automatic vehicle location (CAD/AVL) systems, which will allow all buses to be tracked in real time. The technology allows customers with smart-phone transit apps to know when their bus will actually arrive. Once the CAD/AVL solution is fully implemented, staff will be able to track how buses are staying on schedule, and proactively make adjustments to help the buses arrive at the bus stop on time.

Additionally, customers will be able to pay their fare electronically with a smart phone or farecard. The passenger's smart phone essentially functions like a day or monthly pass and doesn't charge for additional rides. The improvements in technology will create a more convenient and efficient experience for the customer.

## **Building connections**

Cherriots will not only add more bus service in the next few years, but it will continue to improve connectivity with other transit agencies. The effort builds on the transit agency's goal of helping Mid-Willamette Valley residents travel to cities throughout the region.

Thanks to Route 1X, a service jointly operated by Cherriots and the South Metro Area Regional Transit (SMART) in Wilsonville, the trip between Salem and the Portland metropolitan area is covered. Each workday, hundreds of rides are taken on Route 1X to make the commute up and down the I-5 corridor.

Cherriots is currently involved in a study with transit agencies in Canby and Woodburn to improve bus service along the 99E corridor between Salem and Oregon City.

Cherriots also has talked with Yamhill County Transit and Albany Transit System about coordinating bus schedules and closing gaps in service so that customers can reach more destinations.

# **Growing region, changing transit needs**

The West Salem Transit Center and the Keizer Transit Center allow several routes to come together at a convenient location to make easy and comfortable transfers between routes for customers.

The transit agency is in the process of developing a new transit center in south Salem in the 5200 block of Commercial Street.

These transit centers also allow Cherriots to design routes to better serve neighborhoods, and connect to popular destinations in a way that is easy for the customer to use.

Cherriots is improving bus stops throughout the entire system to remove barriers that make it difficult for people to access the bus, especially for people with disabilities, those who use assisted mobility devices, and families with small children.

Within the boundaries of the Salem-Keizer area, Cherriots established its core network to encourage the development of transit-friendly communities.

A core network is a set of transit corridors where Cherriots has committed to providing stable service with a focus on frequency and reliability. By establishing a sense of permanency and a commitment to provide high-quality service in these areas for many years to come, the core network signals to customers, business owners, city staff, and local government where to locate and build if they want to center themselves and their businesses around transit service.

# **Cherriots Regional, Polk County Flex**

For commuters headed to Salem, as well as those needing a ride between small communities in Marion and Polk counties, Cherriots Regional provides local residents an option to driving their own car.

The District has adopted service improvements for Cherriots Regional such as providing more frequent service to some communities. The Polk County Flex, for example, is an option for customers who are only traveling to destinations within Dallas, Independence, and Monmouth.

Cherriots Regional takes passengers as far west as Dallas and as far east as the Santiam Canyon. Other destinations include Woodburn, Mt. Angel, Silverton, Stayton, Monmouth, and

Supplement epondence.

Our area partners include Tillamook County Transportation District, Yamhill County Transit, Canby Area Transit, South Metro Area Regional Transit, and Woodburn Transit System. They connect with Cherriots and Cherriots Regional to provide service to Grand Ronde, Lincoln City, McMinnville, Amity, Woodburn, Wilsonville, and Canby.

## **Cherriots LIFT**

Origin-to-destination paratransit service provides rides to those who are unable to access regular bus service. Cherriots LIFT picks up customers at their homes, or other specified locations, and takes them to their destinations. The service meets Americans with Disabilities Act requirements to provide complementary paratransit service to eligible people within Salem and Keizer. To comply with ADA, Cherriots LIFT operates the same hours and within the same service area as the District's fixed-route buses.

## **Cherriots Shop and Ride**

Shop and Ride includes both a shopper shuttle and origin-to-destination service for seniors and individuals with disabilities.

This service operates within the Salem-Keizer urban growth boundary. Cherriots Shop and Ride takes customers to stores in Salem and Keizer, where they can buy groceries and other household items.



## **Travel Training**

Cherriots provides a free travel training program to turn tentative travelers into confident transit users. This instructional program, which is available on an individual basis or in a group setting, is open to everyone.

The training covers topics such as planning trips, transferring between buses, paying bus fare, and boarding the bus using a mobility device. Travel trainers are available to ride along with customers who are unsure of their ability to use public transit.

## **Cherriots Trip Choice**

When it comes to sustainable transportation in the Mid-Willamette Valley, the Cherriots buses are just one solution. Carpools, vanpools, bikes, and walking shoes are also important.

That's where Cherriots Trip Choice comes in. In addition to carpool and vanpool ride matching, Cherriots Trip Choice supports biking, walking, and other initiatives to reduce traffic on the roads in the Mid-Willamette Valley.

Cherriots Trip Choice plans to increase its outreach programs in Marion, Polk, and Yamhill counties. Outreach programs will also educate youth and those with limited English proficiency about their transportation options.







## **About the District**

Founded in 1979, Cherriots is the operating name for the Salem Area Mass Transit District. Cherriots is a special district funded predominantly by local property taxes, state, and Federal Funds. The District's workforce includes nonrepresented employees and members of Amalgamated Transit Union Local 757, which represents transit operators and maintenance workers.

The population of the Salem and Keizer urbanized area is about 236,000 and the population of the overall Cherriots service area is about 410,000. Cherriots provides local, regional, and paratransit services in Marion and Polk counties. Fixed-route servcie is provided by 64 buses, powered by compressed natural gas or biodiesel fuel; regional service is provided by 12 buses; paratransit service with 43 vehicles; and shopper shuttle service with five vehicles.

In Fiscal Year 2017, annual Cherriots ridership among all services was just over 3.2 million, averaging 13,000 rides per day. Cherriots expects its ridership will steadily increase with expanded bus service and growth in the region.

## **Governance**

The publicly elected Cherriots Board of Directors has the authority to make policy and administrative decisions. Its members serve Cherriots in unpaid positions and represent one of seven subdistricts. Their primary responsibility is stewardship and trusteeship.

The Board establishes priorities, evaluates the performance of the transit system and adopts budgets.

The Board also works with community members to improve bus service and address transit-related issues.

With recent changes in Oregon law seats on the board will become governor-appointed positions starting in July 2019.

# Rebranding to ensure relevance

Even though the Cherriots brand is firmly established, it had become outdated. The goal was not to eliminate or diminish the brand value that had been developed over the years, but to update it so that it stays relevant.

The old brand did not reflect Cherriots evolution or help tell its story. Cherriots provides a complex group of mobility services and programs. Research, however, confirmed that among the general public there is a low level of awareness that these services are all connected to the District.

This brand revitalization creates a stronger connection between the Cherriots name and visual identity. Through the brand refresh, Cherriots can tell its story more broadly so that people know about the resources, support, and services the District brings to the community.

## The Future

The future holds much promise and opportunity. In order for Cherriots to provide a world-class customer experience, it must adapt to today's complex and ever-changing mobility landscape.

Technology is transforming how people view mobility. The ability to use a mobile device to schedule and pay for a trip is changing the way people move about their community.

The Cherriots of the future is more than a bus system. It will become a mobility integrator where a person's journey is planned and paid for through a single technology application, regardless of the service provider, as the person moves through the Mid-Willamette Valley.

The concept of shared modes linking a total trip that might include bikesharing, carsharing, TNC's (transportation network companies), and the bus is becoming the norm.



Aspiring Transit Operator

In fact, a recent study by the American Public Transportation Association identified these key findings:

- That the more people use shared modes, the more likely they are to use public transit, own fewer cars, and spend less on transportation overall.
- Shared modes complement public transit, enhancing urban mobility.
- Shared modes will continue to grow in significance, and public entities should identify opportunities to engage with them to ensure that benefits are widely and equitable shared.
- The public sector and private operators are eager to collaborate to improve paratransit service using emerging approaches and technology.

Cherriots will lead the effort between public and private entities to ensure there is a robust, coordinated network of mobility options throughout the Mid-Willamette Valley.

In order for a multimodal lifestyle to be successful in the Mid-Willamette Valley, a robust public transportation service is critical.

Cherriots is making strategic decisions to move in that direction.



## **Fiscal Year 2018-2019**

## **Board of Directors**

Steve Evans, Vice-PresidentSubdistrict 1Colleen Busch, SecretarySubdistrict 2Kathy LincolnSubdistrict 3Doug RodgersSubdistrict 4Jerry ThompsonSubdistrict 5Robert Krebs, PresidentSubdistrict 6Marcia Kelley, TreasurerSubdistrict 7

## **Executive Leadership Team**

Allan Pollock General Manager

**David Trimble** Chief Operating Officer

Steve Dickey Director of Transportation Development

Paula Dixon Director of Administration

Patricia Feeny Director of Communication

Al McCoy Director of Finance/CFO



## **BOARD MEETING MEMO**

Agenda Item H.2

**To:** Board of Directors

**From:** Linda Galeazzi, Executive Assistant

**Thru:** Allan Pollock, General Manager

**Date:** August 23, 2018

**Subject:** Statewide Transportation Improvement Fund Advisory Committee's

Recommendation for a Chair and Vice-Chair

### **ISSUE**

Shall the Board accept the recommendations of the District's newly formed Statewide Transportation Improvement Fund Advisory Committee (STIFAC) for a chair and vice-chair?

## BACKGROUND AND FINDINGS

With the passage of House Bill 2017, *Keep Oregon Moving*, the Oregon Legislature made a significant investment in transportation by providing a new dedicated source of funding to expand public transportation service in Oregon communities.

The Oregon Department of Transportation (ODOT) established procedures and requirements under Chapter 732, Division 42 of the Oregon Revised Statutes for the administration of the STIF Formula, Discretionary and Intercommunity Discretionary fund. One such requirement is that the *Qualified Entity* (the Governing Body/Board of Directors) for Salem Area Mass Transit District (SAMTD) shall appoint an Advisory Committee to advise and assist the Board in carrying out the purposes of the STIF and prioritize projects to be funded by STIF moneys received by the *Qualified Entity*.

The SAMTD Board drafted Bylaws, and recruited and appointed seven members to serve on the newly created STIF Advisory Committee in June 2018. The STIF Advisory Committee held its first meeting on August 1, 2018 where they voted to recommend a Chair and Vice-Chair to the Board for terms ending June 30, 2019.

According to the Bylaws for the STIFAC -

"...officers of the STIF Advisory Committee shall be a Chair and a Vice-Chair. The Chair and Vice-Chair shall be appointed by the Board and shall serve for a term of 12 months, but for no more than two consecutive terms. The STIFAC may recommend, to the Board, committee members to serve as Chair or Vice Chair. Appointments are to be made in July of each year.

The duties of the Chair are to call and convene meetings, preside over the meetings, act as the primary liaison between the Board of Directors and STIF Advisory Committee, and perform other duties assigned by the Board of Directors consistent with the purpose of the Committee. The Chair, on behalf of the Committee, shall present reports to the Board of Directors that are necessary to execute any and all of the responsibilities of the STIF Advisory Committee. The duties of the Vice-Chair are to perform the duties of the Chair, in his or her absence."

The STIFAC recommends that Jim Seymour, Executive Director of Catholic Community Services serve as Chair of the Committee. The STIFAC also recommends that Rebecca Gilliam, the Pacific Northwest Regional Policy Manager for Safe Routes to School, serve as Vice-Chair. Both have agreed to serve in this capacity. The Chair and Vice-Chair positions are for terms ending June 30, 2019.

## FINANCIAL IMPACT

There is no financial impact.

### RECOMMENDATION

The STIFAC recommends that Jim Seymour serve as Chair, and that Becky Gilliam serve as Vice-Chair of the STIF Advisory Committee.

### PROPOSED MOTION

I move that the Board appoint Jim Seymour as Chair, and Becky Gilliam as Vice-Chair of the District's Statewide Transportation Improvement Fund Advisory Committee for a term ending on June 30, 2019.



## **BOARD MEETING MEMO**

Agenda Item No. I.1

**To:** Board of Directors

**From:** Roxanne Beltz, Trip Choice Program Coordinator

Steve Dickey, Director of Transportation Development

**Thru:** Allan Pollock, General Manager

**Date:** August 23, 2018

**Subject:** CHERRIOTS TRIP CHOICE FY17-18 4th QUARTER REPORT

## **ISSUE**

The fourth quarter report of the FY 2017-2018 Cherriots Trip Choice Program.

## **BACKGROUND AND FINDINGS**

Cherriots Trip Choice program activities, goals and metrics are structured around the 2015 – 2017 ODOT approved work plan and the 2015 Cherriots Trip Choice Strategic Plan which details specific activities and improvements to the regional Transportation Demand Management (TDM) program.

During the fourth quarter staff published several new pieces of marketing collateral, finalized the State Street/SESNA Wander Walks map, published the second Navigator newsletter, and attended over 20 outreach events, fairs, and community meetings.

### FINANCIAL IMPACT

None

### RECOMMENDATION

None

### PROPOSED MOTION

**Information Only** 

During the Fourth Quarter of FY 2017-2018, Cherriots Trip Choice continued work in accordance with the recommendations made in the 2015 Strategic Plan and the Strategic Priorities. Our tasks and the activities associated with those are detailed in our work plan which can be summarized as, management of the Regional Rideshare Database, providing marketing, outreach and incentives for the use of all transportation options and promotion and expansion of TDM tactics within Polk, Marion and Yamhill Counties.

### **DRIVE LESS CONNECT**

Drive Less Connect is Oregon's secure, easy-to-use online ride-matching tool that matches people who want to share the ride to work, school or play.

## **Drive Less Connect ~ 4th Quarter 2017-2018**

Total active users 408	Carpool trips 1,287
Total registered users 4,982	Did Not Work trips 454
New users 79	Vanpool trips 1,089
Non SOV Miles Logged 118,665	Walk trips 246
Bike trips 721	Telework trips 156
Bus trips 676	Drive Alone trips 353
Ridematching statistics:	
<b>Ridematching statistics:</b> Ridematch search performed 10,726	
•	
Ridematch search performed 10,726	

### **OUTREACH**

## **Employer**

Cherriots Trip Choice staff is excited to report on our employer outreach targeting the new Amazon Salem facility (slated to open in 2019) and the Home Depot warehouse. We have opened a dialog with both organizations to promote all of our employer mobility programs, but specifically focusing on the employer bus pass program, real-time, on-line Ridematching with Drive Less Connect and the Emergency Ride Home program.

We recently completed a new Employer Services brochure which includes information about the above mentioned services, as well other employer focused assistance. We help both small and large employers with vanpool formation, transportation options marketing literature, employee commute survey design, and work site event assistance. We also consult with employers about providing commute incentives and the overall advantages of an employer transportation options program.

## **Community**

- Cherriots Trip Choice is a sponsor for On Your Feet Fridays this year having staff from different departments present at the May and June events. The events are attended by between 300 and 500 people each month.
- We are continuing our partnership with the Salem Art Association, showcasing the 2018 Cherriots Poster Contest winners. The winning posters are currently on display at the Bush Barn Art Center; located very near the entrance.
- Staff attended 10 community and employer outreach events and had 4 school visits. During these events (and throughout the quarter) we distributed 600 bike or Wander Walks maps, 1,000 blinky lights, and 2,000 promotional items to community members, local businesses, and local employers.
  - National Walking Day Walkabout
  - Kettle Foods Earth Day
  - Chemeketa Community College Earth Day
  - North Salem High School Bike Rodeo
  - Claggett Middle School Resource Fair
  - City of Salem Wellness Fair
  - Cherriots Wellness Fair
  - East Salem Bike Rodeo
  - Public Works Day
  - Gilbert House Summer Block Party
  - SESNA Neighborhood Ice Cream Social
  - Poster contest recognition presentations at Stephens Middle School, Judson Middle School, Sprague High School and South Salem High School.

## Other events or meetings attended:

- Monmouth/Independence Greeters
- Salem-Keizer Active Transportation Networking Group
- SEDCOR Economic Forum
- Keizer Chamber Greeters hosted @ Keizer Transit Center

#### **NEWSLETTER**

The second edition of the Cherriots Trip Choice "Navigator" quarterly newsletter was distributed via email to the distribution list we have in our database. We covered the Bike More Challenge, National Walking Day, the Poster Contest, Cherriots Service Changes and upcoming events. The next newsletter will be published in August.

#### SOCIAL MEDIA

Cherriots Trip Choice Facebook page now has close to 100 followers. We continue to work with the Social Media coordinator on postings for the Cherriots Trip Choice Facebook page and we are considering creating some posts to boost in the future to gain wider exposure and gain more followers.

#### **VALLEY VANPOOL**

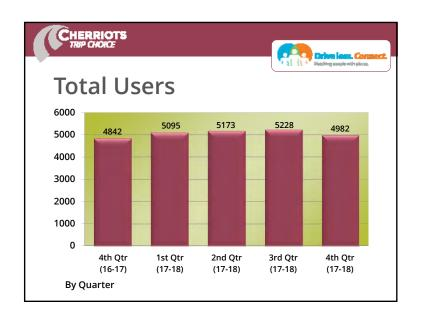
Valley VanPool currently supports 47 vanpools that serve more than 400 commuters in the Willamette Valley. Staff is working with ODOT Active Transportation, SMART in Wilsonville and TriMet to coordinate expanding the vanpool program.

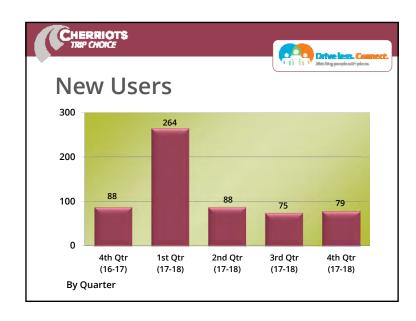
#### ONGOING PARTICIPATION

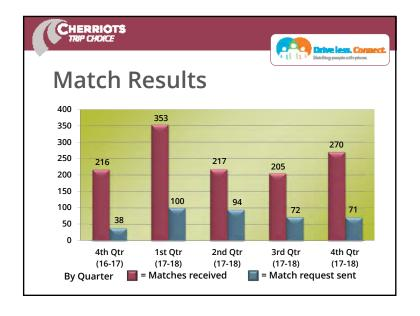
- Board member of the Association for Commuter Transportation (ACT)
- Board members of the Transportation Options Group of Oregon
- Statewide TDM and ToGo quarterly meetings
- Valley VanPool Partnership
- Quarterly ETC networking and training lunch
- Cherriots Wellness Committee
- Cherriots Connects Committee
- Cherriots Roadeo Committee
- Cherriots Banquet Committee
- Cherriots Sustainability Committee
- Salem for Refugees Transportation Action Committee
- Open Streets Salem Steering Committee
- Salem Pedestrian Safety Group
- Just Walk Salem-Keizer Steering Committee
- Transit Active Transportation Network

1










~ 23 ~









**~ 24 ~** 2



Agenda Item I.2

**To:** Board of Directors

**From:** Chris French, Senior Planner

Steve Dickey, Director of Transportation

**Thru:** Allan Pollock, General Manager

**Date:** August 23, 2018

**Subject:** September 2018 Service Change Briefing

#### **ISSUE**

Shall the Board receive a briefing regarding changes to Cherriots fixed route services beginning September 2, 2018?

#### **BACKGROUND AND FINDINGS**

## **Service Changes**

Every four months in January, May and September, service changes are implemented based on input from customers, transit operators, Cherriots employees, and performance monitoring results. Here is what is changing on September 4, 2018.

# **Easier Transfers at Chemeketa Community College**

In order to help facilitate transfers at Chemeketa Community College, there will be a new bay on the south side of Satter Drive NE near the intersection with Cooley Drive. Routes 3, 12, and 13 will be rerouted to serve this bay. This new bay, named Bay E, will be about 400 feet away from Bays A through D, where Routes 2, 11, 10X, and 20X serve riders today. The current distance between routes is about 1,500 feet.

## **More Frequent Service in Southeast Salem**

For September, we will be modifying a few routes in southeast Salem to provide more frequent service to some corridors:

Route 11-Lancaster / Verda
 Route 11 will be extended south to the Marion County Correctional Facility. This
 extension brings 15 minute service to Lancaster Drive south of Rickey Street as
 well as to Aumsville Highway.

- Route 24-State / Lancaster
   With the extension of Route 11, Route 24 will be discontinued because it would provide duplicate service.
- Route 4-State Street
   Route 4 will now provide 30 minute service throughout the day.
- Route 7-Mission Street
   Route 7 will now be named Mission Street and shortened to turn around at Hawthorne Avenue. A new stop will be established on Hawthorne before the bus turns right onto Mission in order for people to get to Costco, Lowe's, and Walmart.
- Route 6-Fairview Industrial
   Route 6 will now be named Fairview Industrial and will travel down State Street
   and 25th Street instead of Mission Street.

#### FINANCIAL IMPACT

This plan has an increase in daily Revenue Hours of 13.1 and 135.6 Revenue Miles for an annualized increase of \$332,728.40. This increase was included in the adopted FY19 Budget.

RECOMMENDATION Information only

PROPOSED MOTION

Information only



Agenda Item No. I.3

**To:** Board of Directors

**From:** Jeremy Jorstad, Transit Planner I

Chris French, Senior Planner

**Thru:** Allan Pollock, General Manager

**Date:** August 23, 2018

**Subject:** Performance Report – FY18 Q4

#### **ISSUE**

Shall the Board receive the quarterly performance briefing on Cherriots services for the fourth quarter of FY18?

#### **BACKGROUND AND FINDINGS**

Performance measures for the fourth quarter of Fiscal Year 2018 (FY18 Q4) are included in Attachment <u>A</u>. The FY18 Q4 began April 1, 2018 and ended June 30, 2018. All data is compared to the previous fiscal year. The data for these measures are derived from adjusted Trapeze schedules, vehicle fareboxes, rider counting systems, and reservation software (RouteMatch and Mobility DR).

Revenue Hours, Revenue Miles, and Boardings

#### **Cherriots Local**

Includes local bus service, Qualified Human Service Organization (QHSO) routes, and the West Salem Connector.

- Revenue Hours Down 2.1% (-13.6 Revenue Hours/Day)
- Revenue Miles Down 1.4% (-112.7 Revenue Miles/Day)
- Boardings Down 1.9% (-229.9 Boardings/Day)

## **Cherriots Regional**

Includes regional express routes and regional flex zones.

- Revenue Hours Down 23.3% (-23.4 Revenue Hours/Day)
- Revenue Miles Down 19.9% (-400.9 Revenue Miles/Day)
- Boardings Down 9.7% (-55.6 Boardings/Day)

## Cherriots Shop and Ride

Includes dial-a-ride and shopper shuttle.

- Revenue Hours Up 33.9% (+6.4 Revenue Hours/Day)
- Revenue Miles Up 19.8% (+41.9 Revenue Miles/Day)
- Boardings Down 15.1% (+5.8 Boardings/Day)

#### **Cherriots LIFT**

**Paratransit** 

- Revenue Hours Up 3.9% (+9.7 Revenue Hours/Day)
- Revenue Miles Up 3.5% (+109.9 Revenue Miles/Day)
- Boardings Down 2.5% (-13.9 Boardings/Day)

#### FINANCIAL IMPACT

Information item only.

#### RECOMMENDATION

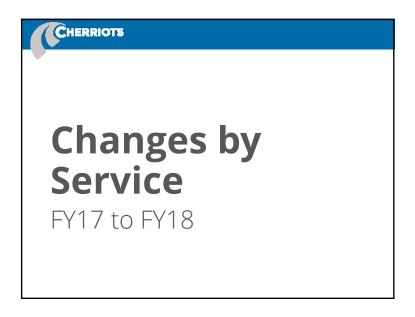
Information item only.

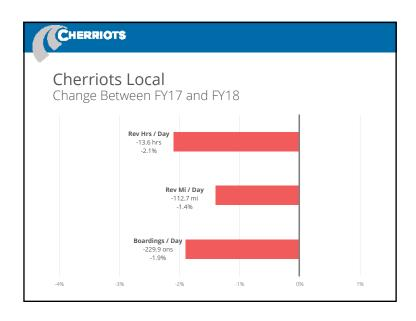
#### PROPOSED MOTION

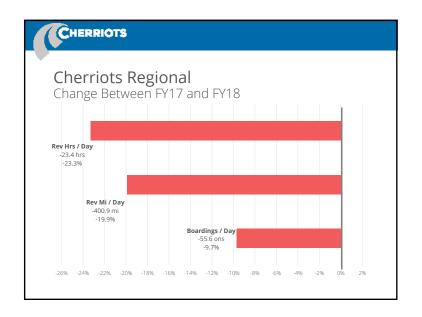
Information item only.

FY18 Q4
Performance
Report
April-June 2018

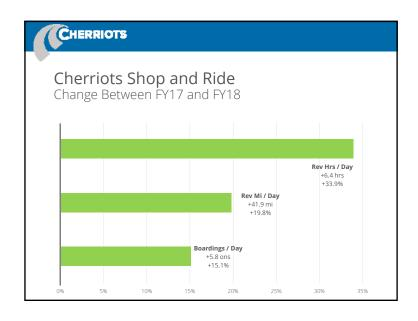
CHERRIOTS

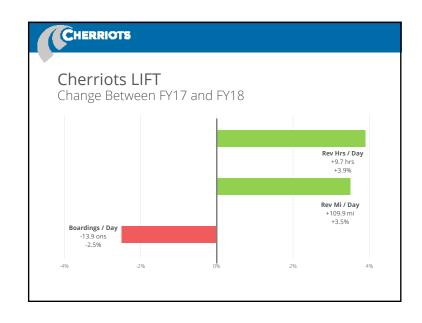


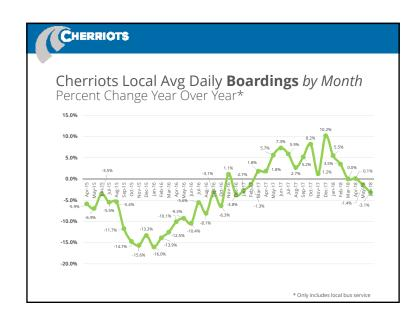


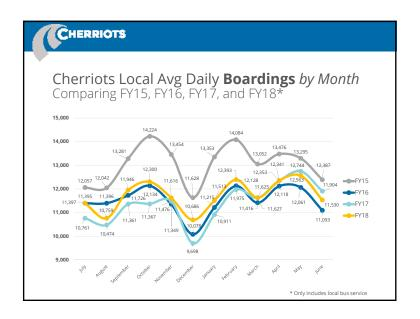


~ 29 ~

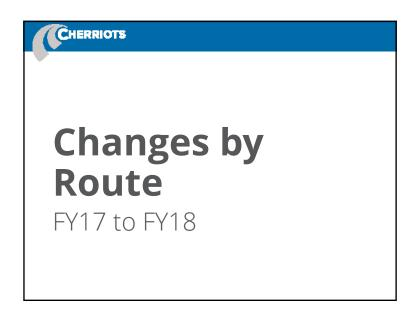


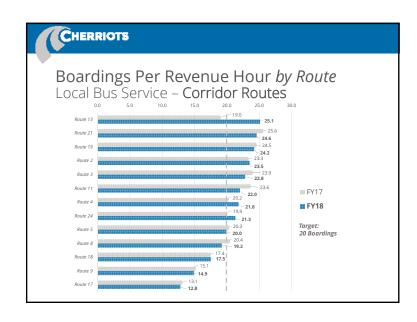


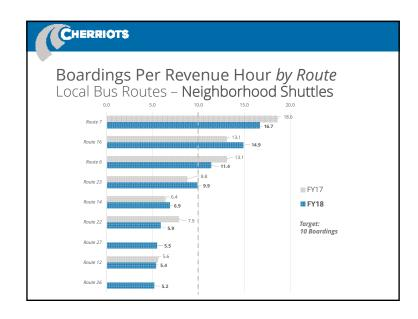


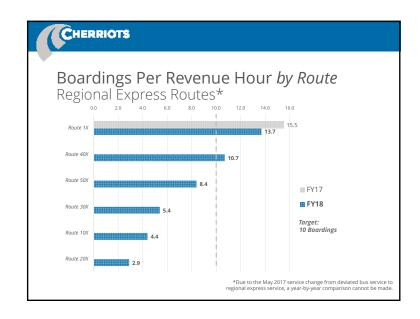


~ 30 ~

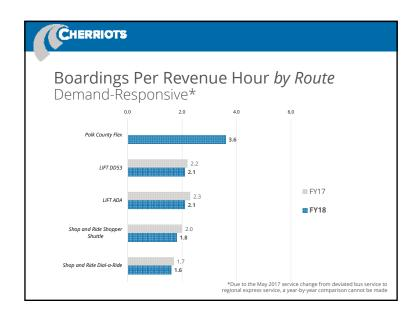








~ 31 ~





~ 32 ~

# **ATTACHMENT A**

# FY18 Q4 Performance Measures

April-June 2018

**Table 1.** Total Revenue Hours

Table 2. Average Revenue Hours / Day

Table 3. Total Revenue Hours

**Table 4.** Average Revenue Miles / Day

**Table 5.** Total Boardings

Table 6. Average Boardings / Day

**Table 7.** Average Boardings / Revenue Hour

Route	FY17 Q4					FY18 Q4		
	Apr 2017	May 2017	Jun 2017	Total	Apr 2018	May 2018	Jun 2018	Total
(Service Days)	20	22	22	64	21	22	21	64
LOCAL BUS SERVICE								
2 - Market / Brown	1,081	1,190	1,189	3,460	1,136	1,190	1,136	3,462
3 - Portland Road	600	660	660	1,920	630	660	630	1,920
4 - State Street	306	337	337	980	323	339	323	985
5 - Center Street	1,134	1,245	1,247	3,626	1,191	1,249	1,192	3,632
6 - Mission / Fairview Industrial	434	477	477	1,388	474	496	474	1,444
7 - Mission / State	313	343	344	1,000	325	340	325	990
8 - 12th / Liberty	463	509	508	1,480	482	505	481	1,468
9 - Cherry / River Road	615	678	678	1,971	645	676	645	1,966
11 - Lancaster / Verda	1,799	1,980	1,980	5,759	1,968	2,062	1,968	5,998
12 - Hayesville Drive	297	325	325	947	310	325	310	945
13 - Silverton Road	488	537	537	1,562	405	426	406	1,237
14 - Windsor Island Road	307	338	338	983	323	338	323	984
15X - Airport Rd Park and Ride Express	403	443	443	1,289	N/A	N/A	N/A	N/A
16 - Wallace Road	208	229	229	666	211	220	211	642
17 - Edgewater Street	974 459	1,070	1,071	3,115	1,045	1,095	1,045	3,185
18 - 12th / Liberty		1 279	505 1 279	1,469	486	509	486	1,481
19 - Broadway / River Road 21 - South Commercial	1,161 1,102	1,278	1,278	3,717	1,220	1,278	1,220	3,718
	1,102	1,212 136	1,212 136	3,526 396	1,158 228	1,213 239	1,158 228	3,529 695
22 - Library Loop	298	328	328	954	313	328	313	954
23 - Lansing / Hawthorne 24 - State / Lancaster	305	335	336	976	321	336	321	978
26 - Glen Creek / Orchard Heights	N/A	N/A	N/A	N/A	164	172	164	500
27 - Glen Creek / Eola	N/A	N/A	N/A	N/A	176	184	176	536
Total	12,871	14,155	14,158	41,184	13,534	14,180	13,535	41,249
LOCAL ON-DEMAND	.2,0, .	. 1,7.55	. 1,730	,	.3,55 .	,	, 5,555	,
LOCAL ON-DEMAND								
West Salem Connector	300	330	330	960	N/A	N/A	N/A	N/A
<b>QUALIFIED HUMAN SERVICE ORGANIZ</b>	ATION ROUTE	S						
91 - Garten Foundation	14	15	15	44	21	22	21	64
92 - Rockwest	11	12	12	35	13	13	13	39
Total	25	27	27	79	34	35	34	103
Total	23	27	2,	, ,	3,	33	3,	103
Cherriots Local Total	13,196	14,512	14,515	42,223	13,568	14,215	13,569	41,352
REGIONAL EXPRESS ROUTES								
1X - Wilsonville / Salem Express	197	216	216	629	207	217	207	631
2X - Grand Ronde / Salem Express	303	334	334	971	N/A	N/A	N/A	N/A
10X - Woodburn / Salem Express	N/A	N/A	N/A	N/A	264	288	276	828
20X - N. Marion Co. / Salem Express	N/A	N/A	N/A	N/A	254	290	290	834
30X - Santiam / Salem Express	N/A	N/A	N/A	N/A	252	270	259	781
40X - Polk County / Salem Express	N/A	N/A	N/A	N/A	302	319	306	927
50X - Dallas / Salem Express	N/A	N/A	N/A	N/A	59	58	57	174
Former Demand-Response Services	1,140	1,342	1,605	4,087	N/A	N/A	N/A	N/A
Total	1,640	1,892	2,155	5,687	1,338	1,442	1,395	4,175
REGIONAL FLEX ZONES	1,010	.,032	2,133	3,007	,,550	.,	1,055	.,,,,,
Polk County Flex	300	174	251	725	255	262	223	740
Cherriots Regional Total	1,940	2,066	2,406	6,412	1,593	1,704	1,618	4,915
	1,540	2,000	2,400	0,412	1,555	1,704	1,010	4,515
SHOP AND RIDE	25.4	277	256	707	220	254	254	4.022
Dial-a-Ride	254	277	256	787	328	354	351	1,033
Shopper Shuttle	126	151	140	417	204	194	181	579
Total	380	428	396	1,204	532	548	532	1,612
LIFT								
ADA	2,116	2,371	2,316	6,803	2,426	2,487	2,350	7,263
DD53	2,800	3,185	3,152	9,137	3,049	3,197	3,052	9,298
	4,916	5,556	5,468	15,940	5,475	5,684	5,402	16,561

		Table 2. A	verage Reve	ilue i louis /	Day				
Route	FY17 Q4				FY18	-		Percent	
	Apr 2017	May 2017	Jun 2017	Total	Apr 2018	May 2018	Jun 2018	Total	Change
(Service Days)	20	22	22	64	21	22	21	64	
LOCAL BUS SERVICE									
2 - Market / Brown	54.1	54.1	54.0	54.1	54.1	54.1	54.1	54.1	0.1%
3 - Portland Road	30.0	30.0	30.0	30.0	30.0	30.0	30.0	30.0	0.0%
4 - State Street	15.3	15.3	15.3	15.3	15.4	15.4	15.4	15.4	0.5%
5 - Center Street	56.7	56.6	56.7	56.7	56.7	56.8	56.8	56.8	0.2%
6 - Mission / Fairview Industrial	21.7	21.7	21.7	21.7	22.6	22.5	22.6	22.6	4.0%
7 - Mission / State	15.7 23.2	15.6 23.1	15.6 23.1	15.6 23.1	15.5 23.0	15.5 23.0	15.5 22.9	15.5 22.9	-1.0% -0.8%
8 - 12th / Liberty 9 - Cherry / River Road	30.8	30.8	30.8	30.8	30.7	30.7	30.7	30.7	-0.8%
11 - Lancaster / Verda	90.0	90.0	90.0	90.0	93.7	93.7	93.7	93.7	4.2%
12 - Hayesville Drive	14.9	14.8	14.8	14.8	14.8	14.8	14.8	14.8	-0.2%
13 - Silverton Road	24.4	24.4	24.4	24.4	19.3	19.4	19.3	19.3	-20.8%
14 - Windsor Island Road	15.4	15.4	15.4	15.4	15.4	15.4	15.4	15.4	0.1%
15X - Airport Rd Park and Ride Express	20.2	20.1	20.1	20.1	N/A	N/A	N/A	N/A	N/A
16 - Wallace Road	10.4	10.4	10.4	10.4	10.0	10.0	10.0	10.0	-3.6%
17 - Edgewater Street	48.7	48.6	48.7	48.7	49.8	49.8	49.8	49.8	2.2%
18 - 12th / Liberty	23.0	23.0	23.0	23.0	23.1	23.1	23.1	23.1	0.8%
19 - Broadway / River Road	58.1	58.1	58.1	58.1	58.1	58.1	58.1	58.1	0.0%
21 - South Commercial	55.1	55.1	55.1	55.1	55.1	55.1	55.1	55.1	0.1%
22 - Library Loop	6.2	6.2	6.2	6.2	10.9	10.9	10.9	10.9	75.5%
23 - Lansing / Hawthorne	14.9	14.9	14.9	14.9	14.9	14.9	14.9	14.9	0.0%
24 - State / Lancaster	15.3	15.2	15.3	15.3	15.3	15.3	15.3	15.3	0.2%
26 - Glen Creek / Orchard Heights	N/A	N/A	N/A	N/A	7.8	7.8	7.8	7.8	N/A
27 - Glen Creek / Eola	N/A	N/A	N/A	N/A	8.4	8.4	8.4	8.4	N/A
Total	643.6	643.4	643.5	643.5	644.5	644.5	644.5	644.5	0.2%
LOCAL ON-DEMAND									
West Salem Connector	15.0	15.0	15.0	15.0	N/A	N/A	N/A	N/A	N/A
QUALIFIED HUMAN SERVICE ORGANIZ									
•									
91 - Garten Foundation	0.7	0.7	0.7	0.7	1.0	1.0	1.0	1.0	45.5%
92 - Rockwest	0.6	0.5	0.5	0.5	0.6	0.6	0.6	0.6	11.4%
Total	1.3	1.2	1.2	1.2	1.6	1.6	1.6	1.6	30.4%
Cherriots Local Total	659.8	659.6	659.8	659.7	646.1	646.1	646.1	646.1	-2.1%
REGIONAL EXPRESS ROUTES									
1X - Wilsonville / Salem Express	9.9	9.8	9.8	9.8	9.9	9.9	9.9	9.9	0.3%
2X - Grand Ronde / Salem Express	15.2	15.2	15.2	15.2	N/A	N/A	N/A	N/A	N/A
10X - Woodburn / Salem Express	N/A	N/A	N/A	N/A	12.6	13.1	13.1	12.9	N/A
20X - N. Marion Co. / Salem Express	N/A	N/A	N/A	N/A	12.1	13.2	13.8	13.0	N/A
30X - Santiam / Salem Express	N/A	N/A	N/A	N/A	12.0	12.3	12.3	12.2	N/A
40X - Polk County / Salem Express	N/A	N/A	N/A	N/A	14.4	14.5	14.6	14.5	N/A
50X - Dallas / Salem Express	N/A	N/A	N/A	N/A	2.8	2.6	2.7	2.7	N/A
Former Demand-Response Services	57.0	61.0	73.0	63.9	N/A	N/A	N/A	N/A	N/A
Total	82.0	86.0	98.0	88.9	63.7	65.5	66.4	65.2	-26.6%
REGIONAL FLEX ZONES	, , ,	00.0	-						
	45.0	7.0	44.4	44.0	10.1	44.0	10.5	44.6	0.404
Polk County Flex	15.0	7.9	11.4	11.3	12.1	11.9	10.6	11.6	2.1%
Cherriots Regional Total	97.0	93.9	109.4	100.2	75.9	77.5	77.0	76.8	-23.3%
SHOP AND RIDE									
Dial-a-Ride	12.7	12.6	11.6	12.3	15.6	16.1	16.7	16.1	31.3%
Shopper Shuttle	6.3	6.9	6.4	6.5	9.7	8.8	8.6	9.0	38.8%
Total	19.0	19.5	18.0	18.8	25.3	24.9	25.3	25.2	33.9%
LIFT									
							,		
ADA	105.8	107.8	105.3	106.3	115.5	113.0	111.9	113.5	6.8%
DD53	140.0	144.8	143.3	142.8	145.2	145.3	145.3	145.3	1.8%
Total	245.8	252.5	248.5	249.1	260.7	258.4	257.2	258.8	3.9%

3-PortLand Road 7,027 7,731 7,731 2,749 7,768 7,768 7,760 7,408 22,55 4-State Street 3,017 3,319 3,339 3,319 3,339 3,339 3,35 5-Center Street 12,974 14,258 14,271 41,503 13,646 14,299 13,649 41,55 6-Mission / Fairview Industrial 6,817 7,498 7,498 7,498 21,813 7,150 7,490 13,649 41,55 6-Mission / State 4,099 4,496 4,509 13,104 4,304 4,509 4,304 13,11 8-12th / Liberty 6,174 6,793 6,780 13,104 4,304 4,509 4,304 13,11 8-12th / Liberty 6,174 6,793 6,780 13,104 4,304 4,509 4,304 13,11 8-12th / Liberty 6,174 6,793 6,780 13,104 4,304 4,509 4,304 13,11 8-12th / Liberty (10,104 13,104 1			iable 3. To	tal Revenue I	viiles					
Service Days   Page	Poute		FY17	Q4	FY18 Q4					
Content   Property   Content   Con	Route	Apr 2017	May 2017	Jun 2017	Total	Apr 2018	May 2018	Jun 2018	Total	
2 - Market / Brown	(Service Days)	20	22	22	64	21	22	21	64	
3- Portland Road 7,027 7,731 7,731 22,489 7,760 7,408 27,60 7,408 27,60 7,408 27,60 7,408 27,60 7,408 27,60 7,408 27,60 7,408 27,60 7,408 27,60 7,408 27,60 7,408 27,60 7,408 27,60 7,408 27,60 7,408 27,60 7,408 27,60 7,408 27,60 7,408 27,60 7,408 27,60 7,408 27,40 7,40 7,40 7,40 7,40 7,40 7,40 7,40	LOCAL BUS SERVICE									
3- Portland Road 7,027 7,731 7,731 22,489 7,760 7,408 27,60 7,408 27,60 7,408 27,60 7,408 27,60 7,408 27,60 7,408 27,60 7,408 27,60 7,408 27,60 7,408 27,60 7,408 27,60 7,408 27,60 7,408 27,60 7,408 27,60 7,408 27,60 7,408 27,60 7,408 27,60 7,408 27,60 7,408 27,40 7,40 7,40 7,40 7,40 7,40 7,40 7,40	2 - Market / Brown	13 676	15.054	15 039	43.769	14.368	15.047	14 368	43,783	
4- State Street 3.017 3.319 3.319 9.055 3.192 3.345 3.193 9.75 5- Center Street 12,974 14,258 14,271 41,503 131,646 14,294 13,149 41,556 6- Mission / Fairview Industrial 6.817 7.498 7.498 21,813 7.150 7.490 7.150 21,75 6- Mission / Fairview Industrial 6.817 7.498 7.498 21,813 7.150 7.490 7.150 21,75 7- Mission / State 4.099 4.496 4.590 13,104 4.190 4.590 8.004 13,11 8- 12th / Liberty 6.174 6.793 6.780 13,747 6.478 6.792 6.471 19,79 9- Cherry / River Road 9.106 10.021 10.024 29,151 9.506 10,023 9.665 25,386 77,38 11- Lancaster / Verda 23,521 25,892 25,894 75,307 25,380 26,596 25,386 77,38 11- Lancaster / Verda 23,521 25,892 25,894 75,307 25,380 26,596 25,386 77,38 12- Hayesylle Drive 3.198 4.044 4.199 11,441 4.060 4.159 0.085 12,213 3- Silverton Road 5.833 4.979 4.986 11,468 4.760 4.966 6.398 6.107 18,66 15X- Airport Rd Park and Ride Express 4.100 4.561 4.571 13,292 N/A N/A N/A N/A N/A N/A 18-12-12-12-12-12-12-12-12-12-12-12-12-12-									22,576	
5- Center Street 6- Mission / Fairview Industrial 7- Mission / State 6- Mission / Fairview Industrial 6- Mission / Fairview Industrial 7- Mission / State 7-									9,731	
6- Mission / Fairview Industrial 6- Mission / Fairview Industrial 7- Mission / State 4- 099 4- 496 4- 4,509 1- 13,104 1- 3,044 1- 5,109 1- 13,104 1- 3,044 1- 5,109 1- 13,104 1- 3,044 1- 5,109 1- 10,021 1- 10,024 1- 10,024 1- 2,115 1- 12,104 1- 10,024 1- 10,024 1- 2,115 1- 12,104 1- 12,104 1- 12,104 1- 12,104 1- 12,104 1- 12,104 1- 12,104 1- 12,104 1- 12,104 1- 12,104 1- 12,104 1- 12,104 1- 12,104 1- 12,104 1- 13,104 1- 14,									41,594	
7- Mission / State									21,790	
8 - 12th / Liberty   6,174   6,793   6,780   19,747   6,478   6,792   6,471   19,74   9 - Cherry / River Road   9,106   10,021   10,024   29,151   9,568   10,023   9,568   23,958   23,958   23,221   25,892   25,894   75,307   25,380   6,596   25,386   77,331   11 - Lancaster / Verda   23,321   25,892   25,894   75,307   25,380   6,596   25,386   77,331   13 - Silverton Road   5,333   6,416   6,416   18,655   6,099   6,398   6,107   18,65   14 - Windon's Island Road   4,333   4,979   4,986   14,498   4,760   4,986   4,760   18,65   15X - Airport Rd Park and Ride Express   4,160   4,551   4,571   13,292   NA								-	13,117	
9-Cherry / River Road 9-106   10,021   10,024   29,151   9,568   10,023   3,568   29,151   1-ancaster / Verda   23,221   2,589   2,58,88   75,390   25,380   2,588   2,588   4,008   12,21   4,008   4,098   4,048   4,199   11,441   4,008   4,199   4,008   12,21   4,008   4,008   12,21   4,008   4,008   4,008   12,21   4,008   4,008   4,008   4,008   4,008   4,008   4,008   4,008   4,008   4,008   4,008   4,008   4,008   4,008   4,008   4,008   4,009   4,008   4,009   4,008   4,009   4,008   4,009	8 - 12th / Liberty		-						19,741	
11 - Lancster / Verda   23,321   25,892   25,894   75,307   25,380   26,596   25,386   77,221	•		-	-					29,159	
12- Hayewille Drive   3,198   4,044   4,199   11,441   4,008   4,199   4,008   12,21									77,362	
13- sliverton Road	12 - Hayesville Drive								12,215	
14- Windsor Island Road	•								18,604	
15X - Airport Rd Park and Ride Express	14 - Windsor Island Road								14,506	
16. Walface Road									N/A	
17- Edgewater Street   9.282   10.192   10.202   29.676   9.551   10.003   9.551   29.10     18- 12th / Liberty   6.273   6.900   6.900   20.073   6.556   6.900     19- Broadway / River Road   14.025   15.440   15.440   44.905   14.739   15.440   14.732   44.91     21- South Commercial   13.648   15.013   15.005   43.666   14.223   15.013   14.331   43.66     22- Library Loop   1.207   1.328   1.328   3.863   1.302   4.245   4.245     23- Lansing / Hawthorne   3.859   4.245   4.245   12.349   4.052   4.245   4.052   4.245     24- State / Lancaster   3.552   3.895   3.907   11.354   3.729   3.907   3.729   11.364     25- Gelen Creek / Orchard Heights   NIA   NIA   NIA   NIA   NIA   NIA   1.611   1.688   1.611   4.91     27- Gelen Creek / Eola   NIA   NIA   NIA   NIA   NIA   2.390   2.504   2.390   7.25     Total   78.192   774.507   774.696   507.395   167.577   775.571   167.581   510.72     LOCAL ON-DEMAND   SERVICE ORGANIZATION ROUTES     91- Garten Foundation   116   128   128   372   122   128   122   37     92- Rockwest   192   211   211   614   202   212   202   61     Total   16.2353   78.567   78.010   518.930   167.901   175.911   167.905   511.71     REGIONAL EXPRESS ROUTES   1.433   3.3551   NIA   NIA   NIA   NIA   NIA   NIA     10X - Woodburn / Salem Express   0.388   7.038   7.038   20.474   6.718   7.038   6.718   20.47     22X - Grand Ronde / Salem Express   NIA	•								8,920	
18 - 12h / Liberty						-	-		29,105	
19-Broadway / River Road   14,025   15,440   14,749   14,739   15,440   14,732   44,911   43,011   43,732   15,011   14,732   13,648   13,048   15,013   15,005   43,666   14,323   15,013   14,331   14,341   43,66   22-Library Loop   1,207   1,328   1,328   3,863   1,302   1,364   1,302   3,96   324-Listary Loop   3,859   4,245   4,245   12,349   4,052   4,245   4,052   12,34   42-Listary Lancaster   3,552   3,895   3,907   11,354   3,729   10,349   4,052   4,245   4,052   12,34   4,545   4,052   1,364   4,052   4,245   4,052   4,245   4,052   4,245   4,052   4,245   4,052   4,245   4,052   4,245   4,052   4,245   4,052   4,245   4,052   4,245   4,052   4,245   4,052   4,245   4,062   4,062	<u> </u>								20,072	
21 - South Commercial   13,648   15,013   15,005   43,666   14,322   15,013   14,331   43,666   22 - Library Loop   1,207   1,328   1,328   3,863   1,302   1,364   1,302   3,966   23 - Lansing / Hawthorne   3,859   4,245   4,245   12,349   4,052   4,245   4,245   12,349   4,052   4,245   4,245   1,302   3,967   1,354   3,729   3,907   3,729   11,364   1,302   3,966   1,402   1,304   1,304   1,302   1,304   1,	•								44,911	
1,207	•								43,667	
23 - Lansing / Hawthorne	22 - Library Loop			-		-			3,968	
24- State / Lancaster 3,552 3,895 3,907 11,354 3,729 3,907 3,729 11,352 65 6ien Creek / Fola N/A N/A N/A N/A N/A 1,611 1,688 1,611 4,91 7,75 6ien Creek / Fola N/A									12,349	
26 - Glen Creek / Orchard Heights   N/A	•							-	11,365	
27 - Glen Creek / Eola						-			4,910	
Total   158,192   174,507   174,696   507,395   167,577   175,571   167,581   510,72	•								7,284	
Mest Salem Connector   3,853   3,721   2,975   10,549   N/A   N/									510,729	
West Salem Connector         3,853         3,721         2,975         10,549         N/A         N/			,	,	, , , , , , , , , , , , , , , , , , , ,	,,,	-,-	,,,,,,	, -	
## QUALIFIED HUMAN SERVICE ORGANIZATION ROUTES  91 - Garten Foundation 116 128 128 372 122 128 122 37  92 - Rockwest 192 211 211 614 202 212 202 61  Total 308 339 339 986 324 340 324 98  **Cherriots Local Total 162,353 178,567 178,010 518,930 167,901 175,911 167,905 511,71  **REGIONAL EXPRESS ROUTES**  1X - Wilsonville / Salem Express 6,398 7,038 7,038 20,474 6,718 7,038 6,718 20,472  **X - Grand Ronde / Salem Express 10,485 11,533 11,533 33,551 N/A	LOCAL DIN-DEMIAND									
91 - Garten Foundation 116 128 128 372 122 128 122 37 92 - Rockwest 192 211 211 614 202 212 202 611 70tal 308 339 339 986 324 340 324 99  **Cherriots Local Total 162,353 178,567 178,010 518,930 167,901 175,911 167,905 511,71  **REGIONAL EXPRESS ROUTES**  1X - Wilsonville / Salem Express 6,398 7,038 7,038 20,474 6,718 7,038 6,718 20,47  2X - Grand Ronde / Salem Express 10,485 11,533 11,533 33,551 N/A	West Salem Connector	3,853	3,721	2,975	10,549	N/A	N/A	N/A	N/A	
92 - Rockwest 192 211 211 614 202 212 202 617 70tal 308 339 339 986 324 340 324 986 70tal 308 339 339 986 324 340 324 986 70tal 308 339 339 986 324 340 324 986 70tal 308 328 328 328 328 328 328 328 328 328 32	<b>QUALIFIED HUMAN SERVICE ORGANIZA</b>	ATION ROUTE	S							
92 - Rockwest 192 211 211 614 202 212 202 617 70tal 308 339 339 986 324 340 324 986 70tal 308 339 339 986 324 340 324 986 70tal 308 339 339 986 324 340 324 986 70tal 308 328 328 328 328 328 328 328 328 328 32	91 - Garten Foundation	116	128	128	372	122	128	122	372	
Total         308         339         339         986         324         340         324         986           Cherriots Local Total         162,353         178,567         178,010         518,930         167,901         175,911         167,905         511,71           REGIONAL EXPRESS ROUTES           1X - Wilsonville / Salem Express         6,398         7,038         7,038         20,474         6,718         7,038         6,718         20,472           2X - Grand Ronde / Salem Express         10,485         11,533         31,551         N/A									616	
Cherriots Local Total   162,353   178,567   178,010   518,930   167,901   175,911   167,905   511,71									988	
REGIONAL EXPRESS ROUTES  1X - Wilsonville / Salem Express	Total	300	333	333	300	32.1	370	32.1	300	
1X - Wilsonville / Salem Express 6,398 7,038 7,038 20,474 6,718 7,038 6,718 20,472 2X - Grand Ronde / Salem Express 10,485 11,533 11,533 33,551 N/A N/A N/A N/A 10X - Woodburn / Salem Express N/A N/A N/A N/A N/A N/A N/A 5,226 5,353 5,097 15,672 20X - N. Marion Co. / Salem Express N/A N/A N/A N/A N/A N/A 6,035 6,548 6,103 18,663 30X - Santiam / Salem Express N/A N/A N/A N/A 5,287 5,565 5,237 16,088 30X - Santiam / Salem Express N/A N/A N/A N/A 5,287 5,565 5,237 16,088 30X - Santiam / Salem Express N/A N/A N/A N/A N/A 6,219 6,251 6,137 18,667 50X - Dallas / Salem Express N/A N/A N/A N/A N/A N/A 1,416 1,432 1,429 4,277 Former Demand-Response Services 21,115 26,349 19,210 66,674 N/A	Cherriots Local Total	162,353	178,567	178,010	518,930	167,901	175,911	167,905	511,717	
1X - Wilsonville / Salem Express 6,398 7,038 7,038 20,474 6,718 7,038 6,718 20,472 2X - Grand Ronde / Salem Express 10,485 11,533 11,533 33,551 N/A N/A N/A N/A 10X - Woodburn / Salem Express N/A N/A N/A N/A N/A N/A N/A 5,226 5,353 5,097 15,672 20X - N. Marion Co. / Salem Express N/A N/A N/A N/A N/A N/A 6,035 6,548 6,103 18,663 30X - Santiam / Salem Express N/A N/A N/A N/A 5,287 5,565 5,237 16,088 30X - Santiam / Salem Express N/A N/A N/A N/A 5,287 5,565 5,237 16,088 30X - Santiam / Salem Express N/A N/A N/A N/A N/A 6,219 6,251 6,137 18,667 50X - Dallas / Salem Express N/A N/A N/A N/A N/A N/A 1,416 1,432 1,429 4,277 Former Demand-Response Services 21,115 26,349 19,210 66,674 N/A										
2X - Grand Ronde / Salem Express 10,485 11,533 11,533 33,551 N/A N/A N/A N/A N/A N/A NO N/A	REGIONAL EXPRESS ROUTES									
10X - Woodburn / Salem Express         N/A         N/A         N/A         N/A         5,226         5,353         5,097         15,67           20X - N. Marion Co. / Salem Express         N/A         N/A         N/A         N/A         N/A         6,035         6,548         6,103         18,68           30X - Santiam / Salem Express         N/A         N/A         N/A         N/A         N/A         5,287         5,565         5,237         16,08           40X - Polk County / Salem Express         N/A         N/A         N/A         N/A         N/A         N/A         6,219         6,251         6,137         18,60           50X - Dallas / Salem Express         N/A         N/A         N/A         N/A         N/A         N/A         6,219         6,251         6,137         18,60           50X - Dallas / Salem Express         N/A         N/A         N/A         N/A         N/A         1,416         1,432         1,429         4,27           Former Demand-Response Services         21,115         26,349         19,210         66,674         N/A         3,0721         93,80     <	1X - Wilsonville / Salem Express	6,398	7,038	7,038	20,474	6,718	7,038	6,718	20,474	
10X - Woodburn / Salem Express         N/A         N/A         N/A         N/A         5,226         5,353         5,097         15,67           20X - N. Marion Co. / Salem Express         N/A         N/A         N/A         N/A         N/A         6,035         6,548         6,103         18,68           30X - Santiam / Salem Express         N/A         N/A         N/A         N/A         N/A         5,287         5,565         5,237         16,08           40X - Polk County / Salem Express         N/A         N/A         N/A         N/A         N/A         N/A         6,219         6,251         6,137         18,68           50X - Dallas / Salem Express         N/A         N/A         N/A         N/A         N/A         N/A         6,219         6,251         6,137         18,68           50X - Dallas / Salem Express         N/A         N/A         N/A         N/A         N/A         N/A         1,416         1,432         1,429         4,207           Former Demand-Response Services         21,115         26,349         19,210         66,674         N/A         <	2X - Grand Ronde / Salem Express	10,485	11,533	11,533	33,551	N/A	N/A	N/A	N/A	
20X - N. Marion Co. / Salem Express         N/A         N/A         N/A         N/A         G,035         6,548         6,103         18,688           30X - Santiam / Salem Express         N/A         N/A         N/A         N/A         N/A         N/A         5,287         5,565         5,237         16,08           40X - Polk County / Salem Express         N/A         N/A         N/A         N/A         N/A         N/A         6,219         6,251         6,137         18,60           50X - Dallas / Salem Express         N/A         N/A         N/A         N/A         N/A         N/A         N/A         1,416         1,432         1,429         4,27           Former Demand-Response Services         21,115         26,349         19,210         66,674         N/A         N/A <t< td=""><td>10X - Woodburn / Salem Express</td><td>N/A</td><td>N/A</td><td>N/A</td><td>N/A</td><td>5.226</td><td></td><td>5.097</td><td>15,676</td></t<>	10X - Woodburn / Salem Express	N/A	N/A	N/A	N/A	5.226		5.097	15,676	
30X - Santiam / Salem Express	•									
40X - Polk County / Salem Express         N/A         N/A         N/A         N/A         N/A         6,219         6,251         6,137         18,60           50X - Dallas / Salem Express         N/A         N/A         N/A         N/A         N/A         N/A         1,416         1,432         1,429         4,27           Former Demand-Response Services         21,115         26,349         19,210         66,674         N/A         N/A <td>•</td> <td></td> <td></td> <td></td> <td></td> <td></td> <td></td> <td></td> <td></td>	•									
50X - Dallas / Salem Express         N/A         N/A         N/A         N/A         N/A         1,416         1,432         1,429         4,27           Former Demand-Response Services         21,115         26,349         19,210         66,674         N/A         1,20         1,20 <t< td=""><td>•</td><td></td><td></td><td></td><td></td><td></td><td></td><td></td><td>18,607</td></t<>	•								18,607	
Former Demand-Response Services 21,115 26,349 19,210 66,674 N/A									4,277	
Total         37,998         44,920         37,781         120,699         30,901         32,187         30,721         93,80           REGIONAL FLEX ZONES           Polk County Flex         3,939         2,099         2,331         8,369         3,520         3,406         2,675         9,60           Cherriots Regional Total         41,937         47,019         21,541         129,068         34,421         35,593         33,396         103,41           SHOP AND RIDE           Dial-a-Ride         3,174         3,549         3,074         9,797         3,518         4,109         3,785         11,41           Shopper Shuttle         1,193         1,394         1,141         3,728         1,537         1,670         1,584         4,79           Total         4,367         4,943         4,215         13,525         5,055         5,779         5,369         16,20           LIFT           ADA         26,387         29,645         28,755         84,787         29,047         31,321         28,129         88,49           DD53         34,984         40,491         40,776         116,251         38,478         42,103         38,992	•								N/A	
REGIONAL FLEX ZONES         Polk County Flex       3,939       2,099       2,331       8,369       3,520       3,406       2,675       9,60         Cherriots Regional Total       41,937       47,019       21,541       129,068       34,421       35,593       33,396       103,41         SHOP AND RIDE         Dial-a-Ride       3,174       3,549       3,074       9,797       3,518       4,109       3,785       11,41         Shopper Shuttle       1,193       1,394       1,141       3,728       1,537       1,670       1,584       4,79         Total       4,367       4,943       4,215       13,525       5,055       5,779       5,369       16,20         LIFT         ADA       26,387       29,645       28,755       84,787       29,047       31,321       28,129       88,49         DD53       34,984       40,491       40,776       116,251       38,478       42,103       38,992       119,57	•	2.,								
Polk County Flex         3,939         2,099         2,331         8,369         3,520         3,406         2,675         9,60           Cherriots Regional Total         41,937         47,019         21,541         129,068         34,421         35,593         33,396         103,41           SHOP AND RIDE           Dial-a-Ride         3,174         3,549         3,074         9,797         3,518         4,109         3,785         11,41           Shopper Shuttle         1,193         1,394         1,141         3,728         1,537         1,670         1,584         4,79           Total         4,367         4,943         4,215         13,525         5,055         5,779         5,369         16,20           LIFT           ADA         26,387         29,645         28,755         84,787         29,047         31,321         28,129         88,49           DD53         34,984         40,491         40,776         116,251         38,478         42,103         38,992         119,57	Total	37 998	44 920	37.781	170.699					
Cherriots Regional Total 41,937 47,019 21,541 129,068 34,421 35,593 33,396 103,41  SHOP AND RIDE  Dial-a-Ride 3,174 3,549 3,074 9,797 3,518 4,109 3,785 11,41  Shopper Shuttle 1,193 1,394 1,141 3,728 1,537 1,670 1,584 4,79  Total 4,367 4,943 4,215 13,525 5,055 5,779 5,369 16,20  LIFT  ADA 26,387 29,645 28,755 84,787 29,047 31,321 28,129 88,45  DD53 34,984 40,491 40,776 116,251 38,478 42,103 38,992 119,57		37,998	44,920	3/,/81	120,699	30,901	32,707	30,721	33,003	
SHOP AND RIDE  Dial-a-Ride 3,174 3,549 3,074 9,797 3,518 4,109 3,785 11,41  Shopper Shuttle 1,193 1,394 1,141 3,728 1,537 1,670 1,584 4,79  Total 4,367 4,943 4,215 13,525 5,055 5,779 5,369 16,20  LIFT  ADA 26,387 29,645 28,755 84,787 29,047 31,321 28,129 88,49  DD53 34,984 40,491 40,776 116,251 38,478 42,103 38,992 119,57	REGIONAL FLEX ZONES									
Dial-a-Ride         3,174         3,549         3,074         9,797         3,518         4,109         3,785         11,41           Shopper Shuttle         1,193         1,394         1,141         3,728         1,537         1,670         1,584         4,79           Total         4,367         4,943         4,215         13,525         5,055         5,779         5,369         16,20           LIFT           ADA         26,387         29,645         28,755         84,787         29,047         31,321         28,129         88,49           DD53         34,984         40,491         40,776         116,251         38,478         42,103         38,992         119,57	REGIONAL FLEX ZONES Polk County Flex	3,939	2,099	2,331	8,369	3,520	3,406	2,675	9,60 <sup>-</sup>	
Shopper Shuttle         1,193         1,394         1,141         3,728         1,537         1,670         1,584         4,79           Total         4,367         4,943         4,215         13,525         5,055         5,779         5,369         16,20           LIFT           ADA         26,387         29,645         28,755         84,787         29,047         31,321         28,129         88,49           DD53         34,984         40,491         40,776         116,251         38,478         42,103         38,992         119,57	REGIONAL FLEX ZONES Polk County Flex	3,939	2,099	2,331	8,369	3,520	3,406	2,675	9,60 <sup>-</sup>	
Total         4,367         4,943         4,215         13,525         5,055         5,779         5,369         16,20           LIFT           ADA         26,387         29,645         28,755         84,787         29,047         31,321         28,129         88,49           DD53         34,984         40,491         40,776         116,251         38,478         42,103         38,992         119,57	REGIONAL FLEX ZONES Polk County Flex Cherriots Regional Total	3,939	2,099	2,331	8,369	3,520	3,406	2,675	9,601	
LIFT ADA 26,387 29,645 28,755 84,787 29,047 31,321 28,129 88,49 DD53 34,984 40,491 40,776 116,251 38,478 42,103 38,992 119,57	REGIONAL FLEX ZONES Polk County Flex Cherriots Regional Total SHOP AND RIDE	3,939 41,937	2,099 47,019	2,331 21,541	8,369 129,068	3,520 34,421	3,406 35,593	2,675 33,396	9,601 103,410	
ADA 26,387 29,645 28,755 84,787 29,047 31,321 28,129 88,49 DD53 34,984 40,491 40,776 116,251 38,478 42,103 38,992 119,57	REGIONAL FLEX ZONES Polk County Flex Cherriots Regional Total SHOP AND RIDE Dial-a-Ride	3,939 41,937 3,174	2,099 47,019 3,549	2,331 21,541 3,074	8,369 129,068 9,797	3,520 34,421 3,518	3,406 35,593 4,109	2,675 33,396 3,785	9,60° 103,410 11,412	
ADA       26,387       29,645       28,755       84,787       29,047       31,321       28,129       88,49         DD53       34,984       40,491       40,776       116,251       38,478       42,103       38,992       119,57	REGIONAL FLEX ZONES  Polk County Flex  Cherriots Regional Total  SHOP AND RIDE  Dial-a-Ride  Shopper Shuttle	3,939 41,937 3,174 1,193	2,099 47,019 3,549 1,394	2,331 21,541 3,074 1,141	8,369 129,068 9,797 3,728	3,520 34,421 3,518 1,537	3,406 35,593 4,109 1,670	2,675 33,396 3,785 1,584	9,601 103,410 11,412 4,791	
<b>DD53</b> 34,984 40,491 40,776 116,251 38,478 42,103 38,992 119,57	REGIONAL FLEX ZONES Polk County Flex Cherriots Regional Total SHOP AND RIDE Dial-a-Ride Shopper Shuttle Total	3,939 41,937 3,174 1,193	2,099 47,019 3,549 1,394	2,331 21,541 3,074 1,141	8,369 129,068 9,797 3,728	3,520 34,421 3,518 1,537	3,406 35,593 4,109 1,670	2,675 33,396 3,785 1,584	9,601 103,410 11,412 4,791	
	REGIONAL FLEX ZONES  Polk County Flex  Cherriots Regional Total  SHOP AND RIDE  Dial-a-Ride Shopper Shuttle  Total  LIFT	3,939 41,937 3,174 1,193 4,367	2,099 47,019 3,549 1,394 4,943	2,331 21,541 3,074 1,141 4,215	8,369 129,068 9,797 3,728 13,525	3,520 34,421 3,518 1,537 5,055	3,406 35,593 4,109 1,670 5,779	2,675 33,396 3,785 1,584 5,369	9,601 103,410 11,412 4,791 16,203	
	REGIONAL FLEX ZONES  Polk County Flex  Cherriots Regional Total  SHOP AND RIDE  Dial-a-Ride  Shopper Shuttle  Total  LIFT  ADA	3,939 41,937 3,174 1,193 4,367	2,099 47,019 3,549 1,394 4,943	2,331 21,541 3,074 1,141 4,215	8,369 129,068 9,797 3,728 13,525	3,520 34,421 3,518 1,537 5,055	3,406 35,593 4,109 1,670 5,779	2,675 33,396 3,785 1,584 5,369	9,601 103,410 11,412 4,791 16,203	

			Average Reve	enue Miles	/ Day				
Route	4. 20:=	FY17	-	T	4 2012	FY18		T	Percent
(Service Days)	Apr 2017 20	May 2017 22	Jun 2017 22	Total 64	Apr 2018 21	May 2018 22	Jun 2018 21	Total 64	Change
LOCAL BUS SERVICE	20	22	22	04	21	22	21	04	
2 - Market / Brown	683.8	684.3	683.6	683.9	684.2	684.0	684.2	684.1	0.0%
3 - Portland Road	351.4	351.4	351.4	351.4	352.8	352.7	352.8	352.8	0.4%
4 - State Street 5 - Center Street	150.9 648.7	150.9	150.9 648.7	150.9 648.5	152.0 649.8	152.0 650.0	152.0	152.0	0.8%
6 - Mission / Fairview Industrial	340.9	648.1 340.8	340.8	340.8	340.5	340.5	650.0 340.5	649.9 340.5	0.2%
7 - Mission / State	205.0	204.4	205.0	204.8	205.0	205.0	205.0	205.0	0.1%
8 - 12th / Liberty	308.7	308.8	308.2	308.5	308.5	308.7	308.1	308.5	0.0%
9 - Cherry / River Road	455.3	455.5	455.6	455.5	455.6	455.6	455.6	455.6	0.0%
11 - Lancaster / Verda	1,176.1	1,176.9	1,177.0	1,176.7	1,208.6	1,208.9	1,208.9	1,208.8	2.7%
12 - Hayesville Drive	159.9	183.8	190.9	178.8	190.9	190.9	190.9	190.9	6.8%
13 - Silverton Road	291.7	291.6	291.6	291.6	290.4	290.8	290.8	290.7	-0.3%
14 - Windsor Island Road	226.7	226.3	226.6	226.5	226.7	226.6	226.7	226.7	0.1%
15X - Airport Rd Park and Ride Express	208.0	207.3	207.8	207.7	N/A	N/A	N/A	N/A	N/A
16 - Wallace Road	110.6	110.5	110.5	110.5	139.6	139.2	139.3	139.4	26.1%
17 - Edgewater Street	464.1	463.3	463.7	463.7	454.8	454.7	454.8	454.8	-1.9%
18 - 12th / Liberty	313.7	313.6	313.6	313.6	313.6	313.6	313.6	313.6	0.0%
19 - Broadway / River Road	701.3	701.8	701.8	701.6	701.9	701.8	701.5	701.7	0.0%
21 - South Commercial	682.4	682.4	682.0	682.3	682.0	682.4	682.4	682.3	0.0%
22 - Library Loop	60.4	60.4	60.4	60.4	62.0	62.0	62.0	62.0	2.7%
23 - Lansing / Hawthorne	193.0	193.0	193.0	193.0 177.4	193.0 177.6	193.0 177.6	193.0	193.0	0.0%
24 - State / Lancaster 26 - Glen Creek / Orchard Heights	177.6 N/A	177.0 N/A	177.6 N/A	177.4 N/A	76.7	76.7	177.6 76.7	177.6 76.7	0.1% N/A
27 - Glen Creek / Eola	N/A	N/A	N/A	N/A	113.8	113.8	113.8	113.8	N/A
Total	7,909.6	7,932.1	7,940.7	7,928.0	7,979.9	7,980.5	7,980.0	7,980.1	0.7%
LOCAL ON-DEMAND	7,505.0	7,552.1	7,540.7	7,320.0	7,575.5	7,500.5	7,500.0	7,500.1	0.770
	1007	160.1	125.0	4640					
West Salem Connector	192.7	169.1	135.2	164.8	N/A	N/A	N/A	N/A	N/A
QUALIFIED HUMAN SERVICE ORGANIZ									
91 - Garten Foundation	5.8	5.8	5.8	5.8	5.8	5.8	5.8	5.8	0.0%
92 - Rockwest	9.6	9.6	9.6	9.6	9.6	9.6	9.6	9.6	0.3%
Total	15.4	15.4	15.4	15.4	15.4	15.5	15.4	15.4	0.2%
Cherriots Local Total	8,117.7	8,116.7	8,091.4	8,108.3	7,995.3	7,996.0	7,995.5	7,995.6	-1.4%
REGIONAL EXPRESS ROUTES									
1X - Wilsonville / Salem Express	319.9	319.9	319.9	319.9	319.9	319.9	319.9	319.9	0.0%
2X - Grand Ronde / Salem Express	524.3	524.2	524.2	524.2	N/A	N/A	N/A	N/A	N/A
10X - Woodburn / Salem Express	N/A	N/A	N/A	N/A	248.9	243.3	242.7	244.9	N/A
20X - N. Marion Co. / Salem Express	N/A	N/A	N/A	N/A	287.4	297.6	290.6	292.0	N/A
30X - Santiam / Salem Express	N/A	N/A	N/A	N/A	251.8	253.0	249.4	251.4	N/A
40X - Polk County / Salem Express	N/A	N/A	N/A	N/A	296.1	284.1	292.2	290.7	N/A
50X - Dallas / Salem Express	N/A	N/A	N/A	N/A	67.4	65.1	68.0	66.8	N/A
Former Demand-Response Services	1,055.8	959.8	1,197.7	1,041.8	N/A	N/A	N/A	N/A	N/A
Total	1,899.9	2,041.8	873.2	1,885.9	1,471.5	1,463.0	1,462.9	1,465.8	-22.3%
REGIONAL FLEX ZONES									
Polk County Flex	197.0	95.4	106.0	130.8	167.6	154.8	127.4	150.0	14.7%
Cherriots Regional Total	2,096.9	2,137.2	979.1	2,016.7	1,639.1	1,617.9	1,590.3	1,615.8	-19.9%
SHOP AND RIDE	,	, .		·		,			
Dial-a-Ride	158.7	161.3	139.7	153.1	167.5	186.8	180.2	178.3	16.5%
Shopper Shuttle	59.7	63.4	51.9	58.3	73.2	75.9	75.4	74.9	28.5%
• •									
Total	218.4	224.7	191.6	211.3	240.7	262.7	255.7	253.2	19.8%
LIFT									
ADA	1,319.4	1,347.5	1,307.0	1,324.8	1,383.2	1,423.7	1,339.5	1,382.8	4.4%
DD53	1,749.2	1,840.5	1,853.5	1,816.4	1,832.3	1,913.8	1,856.8	1,868.3	2.9%
Total	3,068.6	3,188.0	3,160.5	3,141.2	3,215.5	3,337.5	3,196.2	3,251.1	3.5%

			Total Boarding	;>				
Route		FY17				FY18	Q4	
	Apr 2017	May 2017	Jun 2017	Total	Apr 2018	May 2018	Jun 2018	Total
(Service Days)	20	22	22	64	21	22	21	64
LOCAL BUS SERVICE								
2 - Market / Brown	26,634	29,257	24,783	80,674	28,134	29,729	23,445	81,308
3 - Portland Road	14,900	16,239	14,834	45,973	14,615	15,202	13,920	43,737
4 - State Street	6,099	7,242	6,444	19,785	7,040	7,868	6,540	21,448
5 - Center Street	22,869	25,996	24,599	73,464	24,164	25,880	22,514	72,558
6 - Mission / Fairview Industrial	5,487	6,062	6,669	18,218	5,763	5,431	5,294	16,488
7 - Mission / State	5,802	6,682	6,126	18,610	5,621	5,749	5,190	16,560
8 - 12th / Liberty	8,815	11,212	10,111	30,138	9,596	10,043	8,544	28,183
9 - Cherry / River Road	9,420	10,464	9,863	29,747	9,533	10,547	9,289	29,369
11 - Lancaster / Verda	42,965	48,725	44,228	135,918	44,423	46,893	40,789	132,105
12 - Hayesville Drive	1,732	1,884	1,682	5,298	1,679	1,835	1,607	5,121
13 - Silverton Road	9,181	10,801	9,650	29,632	10,470	10,866	9,703	31,039
14 - Windsor Island Road	1,873	2,341	2,088	6,302	2,281	2,495	2,052	6,828
15X - Airport Rd Park and Ride Express	2,704	2,699	2,486	7,889	N/A	N/A	N/A	N/A
16 - Wallace Road	2,595	3,303	2,819	8,717	3,133	3,257	3,194	9,584
17 - Edgewater Street	12,725	14,194	13,782	40,701	13,546	14,258	13,055	40,859
18 - 12th / Liberty	7,853	8,874	8,804	25,531	8,434	9,056	8,370	25,860
19 - Broadway / River Road	28,367	31,913	30,958	91,238	30,014	31,557	28,430	90,001
21 - South Commercial	27,241	31,757	31,288	90,286	28,183	31,238	27,552	86,973
22 - Library Loop	1,089	914	1,123	3,126	1,018	1,593	1,477	4,088
23 - Lansing / Hawthorne	2,633	3,039	2,765	8,437	3,191	3,340	2,908	9,439
24 - State / Lancaster	5,838	6,770	6,774	19,382	6,837	7,445	6,576	20,858
26 - Glen Creek / Orchard Heights	N/A	N/A	N/A	N/A	808	1,065	723	2,596
27 - Glen Creek / Eola	N/A	N/A	N/A	N/A	926	1,046	957	2,929
Total	246,822	280,368	261,876	789,066	259,409	276,393	242,129	777,931
LOCAL ON-DEMAND								
Mast Calam Campastan	1,225	1,248	962	3,435	N/A	N/A	N/A	N/A
West Salem Connector		,		3, 133	1077 (	1477 1		
		,		3,133				
QUALIFIED HUMAN SERVICE ORGANIZ		,	305	831	160	195	135	
QUALIFIED HUMAN SERVICE ORGANIZ 91 - Garten Foundation	ATION ROUTI	ES		831 922				490
QUALIFIED HUMAN SERVICE ORGANIZ 91 - Garten Foundation 92 - Rockwest	ATION ROUTI	<b>ES</b> 301	305	831	160	195	135	490 1,117
QUALIFIED HUMAN SERVICE ORGANIZ 91 - Garten Foundation 92 - Rockwest Total	225 255 480	301 326 627	305 341 <i>646</i>	831 922 1,753	160 350 <i>510</i>	195 426 <i>621</i>	135 341 <i>476</i>	490 1,117 <i>1,60</i> 7
QUALIFIED HUMAN SERVICE ORGANIZ 91 - Garten Foundation 92 - Rockwest Total	225 255	301 326	305 341	831 922	160 350	195 426	135 341	490 1,117 <i>1,60</i> 7
QUALIFIED HUMAN SERVICE ORGANIZ 91 - Garten Foundation 92 - Rockwest Total Cherriots Local Total	225 255 480	301 326 627	305 341 <i>646</i>	831 922 1,753	160 350 <i>510</i>	195 426 <i>621</i>	135 341 <i>476</i>	490 1,117 <i>1,60</i> 7
QUALIFIED HUMAN SERVICE ORGANIZ 91 - Garten Foundation 92 - Rockwest Total Cherriots Local Total REGIONAL EXPRESS ROUTES	225 255 480 248,527	301 326 627 282,243	305 341 646 263,484	831 922 1,753 794,254	160 350 510 259,919	195 426 621 277,014	135 341 476 242,605	490 1,117 1,607 779,538
QUALIFIED HUMAN SERVICE ORGANIZ 91 - Garten Foundation 92 - Rockwest Total Cherriots Local Total  REGIONAL EXPRESS ROUTES 1X - Wilsonville / Salem Express	225 255 480 248,527	301 326 627 282,243	305 341 646 263,484	831 922 1,753 794,254	160 350 510 259,919	195 426 621 277,014	135 341 476 242,605	490 1,117 <i>1,607</i> <i>779,538</i> 8,623
QUALIFIED HUMAN SERVICE ORGANIZ 91 - Garten Foundation 92 - Rockwest Total Cherriots Local Total  REGIONAL EXPRESS ROUTES 1X - Wilsonville / Salem Express 2X - Grand Ronde / Salem Express	225 255 480 248,527 2,999 1,311	301 326 627 282,243 3,312 1,705	305 341 646 263,484 3,408 1,515	831 922 1,753 794,254 9,719 4,531	160 350 510 259,919 2,805 N/A	195 426 621 277,014 3,033 N/A	135 341 476 242,605 2,785 N/A	490 1,117 1,607 779,538 8,623 N/A
QUALIFIED HUMAN SERVICE ORGANIZ 91 - Garten Foundation 92 - Rockwest Total Cherriots Local Total  REGIONAL EXPRESS ROUTES 1X - Wilsonville / Salem Express 2X - Grand Ronde / Salem Express 10X - Woodburn / Salem Express	225 255 480 248,527 2,999 1,311 N/A	301 326 627 282,243 3,312 1,705 N/A	305 341 646 263,484 3,408 1,515 N/A	831 922 1,753 794,254 9,719 4,531 N/A	160 350 510 259,919 2,805 N/A 1,286	195 426 621 277,014 3,033 N/A 1,292	135 341 476 242,605 2,785 N/A 1,064	490 1,117 1,607 779,538 8,623 N/A 3,642
QUALIFIED HUMAN SERVICE ORGANIZ 91 - Garten Foundation 92 - Rockwest Total Cherriots Local Total  REGIONAL EXPRESS ROUTES 1X - Wilsonville / Salem Express 2X - Grand Ronde / Salem Express 10X - Woodburn / Salem Express 20X - N. Marion Co. / Salem Express	225 255 480 248,527 2,999 1,311 N/A N/A	301 326 627 282,243 3,312 1,705 N/A N/A	305 341 646 263,484 3,408 1,515 N/A N/A	831 922 1,753 794,254 9,719 4,531 N/A	160 350 510 259,919 2,805 N/A 1,286 800	195 426 621 277,014 3,033 N/A 1,292 815	135 341 476 242,605 2,785 N/A 1,064 779	490 1,117 1,607 779,538 8,623 N/A 3,642 2,394
QUALIFIED HUMAN SERVICE ORGANIZ 91 - Garten Foundation 92 - Rockwest Total Cherriots Local Total  REGIONAL EXPRESS ROUTES 1X - Wilsonville / Salem Express 2X - Grand Ronde / Salem Express 10X - Woodburn / Salem Express 20X - N. Marion Co. / Salem Express 30X - Santiam / Salem Express	225 255 480 248,527 2,999 1,311 N/A N/A N/A	301 326 627 282,243 3,312 1,705 N/A N/A N/A	305 341 646 263,484 3,408 1,515 N/A N/A	831 922 1,753 794,254 9,719 4,531 N/A N/A	160 350 510 259,919 2,805 N/A 1,286 800 1,448	195 426 621 277,014 3,033 N/A 1,292 815 1,434	135 341 476 242,605 2,785 N/A 1,064 779 1,337	490 1,117 1,607 779,538 8,623 N/A 3,642 2,394 4,219
QUALIFIED HUMAN SERVICE ORGANIZ 91 - Garten Foundation 92 - Rockwest Total Cherriots Local Total  REGIONAL EXPRESS ROUTES 1X - Wilsonville / Salem Express 2X - Grand Ronde / Salem Express 10X - Woodburn / Salem Express 20X - N. Marion Co. / Salem Express 30X - Santiam / Salem Express	225 255 480 248,527 2,999 1,311 N/A N/A N/A	301 326 627 282,243 3,312 1,705 N/A N/A N/A N/A	305 341 646 263,484 3,408 1,515 N/A N/A N/A	831 922 1,753 794,254 9,719 4,531 N/A N/A N/A	160 350 510 259,919 2,805 N/A 1,286 800 1,448 3,219	195 426 621 277,014 3,033 N/A 1,292 815 1,434 3,440	135 341 476 242,605 2,785 N/A 1,064 779 1,337 3,291	490 1,117 1,607 779,538 8,623 N/A 3,642 2,394 4,219 9,950
QUALIFIED HUMAN SERVICE ORGANIZ 91 - Garten Foundation 92 - Rockwest Total  Cherriots Local Total  REGIONAL EXPRESS ROUTES 1X - Wilsonville / Salem Express 2X - Grand Ronde / Salem Express 10X - Woodburn / Salem Express 20X - N. Marion Co. / Salem Express 30X - Santiam / Salem Express 40X - Polk County / Salem Express 50X - Dallas / Salem Express	225 255 480 248,527 2,999 1,311 N/A N/A N/A N/A	301 326 627 282,243 3,312 1,705 N/A N/A N/A N/A N/A	305 341 646 263,484 3,408 1,515 N/A N/A N/A N/A	831 922 1,753 794,254 9,719 4,531 N/A N/A N/A	160 350 510 259,919 2,805 N/A 1,286 800 1,448 3,219 417	195 426 621 277,014 3,033 N/A 1,292 815 1,434 3,440 540	135 341 476 242,605 2,785 N/A 1,064 779 1,337 3,291 502	490 1,117 1,607 779,538 8,623 N/A 3,642 2,394 4,219 9,950 1,459
QUALIFIED HUMAN SERVICE ORGANIZ 91 - Garten Foundation 92 - Rockwest Total  Cherriots Local Total  REGIONAL EXPRESS ROUTES 1X - Wilsonville / Salem Express 2X - Grand Ronde / Salem Express 10X - Woodburn / Salem Express 20X - N. Marion Co. / Salem Express 30X - Santiam / Salem Express 40X - Polk County / Salem Express 50X - Dallas / Salem Express Former Demand-Response Services	225 255 480 248,527 2,999 1,311 N/A N/A N/A N/A N/A 6,094	301 326 627 282,243 3,312 1,705 N/A N/A N/A N/A N/A N/A N/A	305 341 646 263,484 3,408 1,515 N/A N/A N/A N/A N/A N/A	831 922 1,753 794,254 9,719 4,531 N/A N/A N/A N/A N/A	160 350 510 259,919 2,805 N/A 1,286 800 1,448 3,219 417 N/A	195 426 621 277,014 3,033 N/A 1,292 815 1,434 3,440 540 N/A	135 341 476 242,605 2,785 N/A 1,064 779 1,337 3,291 502 N/A	490 1,117 1,607 779,538 8,623 N/A 3,642 2,394 4,219 9,950 1,459 N/A
QUALIFIED HUMAN SERVICE ORGANIZ 91 - Garten Foundation 92 - Rockwest Total  Cherriots Local Total  REGIONAL EXPRESS ROUTES 1X - Wilsonville / Salem Express 2X - Grand Ronde / Salem Express 10X - Woodburn / Salem Express 20X - N. Marion Co. / Salem Express 30X - Santiam / Salem Express 40X - Polk County / Salem Express 50X - Dallas / Salem Express Former Demand-Response Services	225 255 480 248,527 2,999 1,311 N/A N/A N/A N/A	301 326 627 282,243 3,312 1,705 N/A N/A N/A N/A N/A	305 341 646 263,484 3,408 1,515 N/A N/A N/A N/A	831 922 1,753 794,254 9,719 4,531 N/A N/A N/A	160 350 510 259,919 2,805 N/A 1,286 800 1,448 3,219 417	195 426 621 277,014 3,033 N/A 1,292 815 1,434 3,440 540	135 341 476 242,605 2,785 N/A 1,064 779 1,337 3,291 502	490 1,117 1,607 779,538 8,623 N/A 3,642 2,394 4,219 9,950 1,459 N/A
QUALIFIED HUMAN SERVICE ORGANIZ 91 - Garten Foundation 92 - Rockwest Total  Cherriots Local Total  REGIONAL EXPRESS ROUTES 1X - Wilsonville / Salem Express 2X - Grand Ronde / Salem Express 10X - Woodburn / Salem Express 20X - N. Marion Co. / Salem Express 30X - Santiam / Salem Express 40X - Polk County / Salem Express 50X - Dallas / Salem Express Former Demand-Response Services	225 255 480 248,527 2,999 1,311 N/A N/A N/A N/A N/A 6,094	301 326 627 282,243 3,312 1,705 N/A N/A N/A N/A N/A N/A N/A	305 341 646 263,484 3,408 1,515 N/A N/A N/A N/A N/A N/A	831 922 1,753 794,254 9,719 4,531 N/A N/A N/A N/A N/A	160 350 510 259,919 2,805 N/A 1,286 800 1,448 3,219 417 N/A	195 426 621 277,014 3,033 N/A 1,292 815 1,434 3,440 540 N/A	135 341 476 242,605 2,785 N/A 1,064 779 1,337 3,291 502 N/A	490 1,117 1,607 779,538 8,623 N/A 3,642 2,394 4,219 9,950 1,459 N/A
QUALIFIED HUMAN SERVICE ORGANIZ 91 - Garten Foundation 92 - Rockwest Total  Cherriots Local Total  REGIONAL EXPRESS ROUTES 1X - Wilsonville / Salem Express 2X - Grand Ronde / Salem Express 10X - Woodburn / Salem Express 20X - N. Marion Co. / Salem Express 30X - Santiam / Salem Express 40X - Polk County / Salem Express 50X - Dallas / Salem Express Former Demand-Response Services Total  REGIONAL FLEX ZONES	225 255 480 248,527 2,999 1,311 N/A N/A N/A N/A N/A 6,094	301 326 627 282,243 3,312 1,705 N/A N/A N/A N/A N/A N/A N/A	305 341 646 263,484 3,408 1,515 N/A N/A N/A N/A N/A N/A	831 922 1,753 794,254 9,719 4,531 N/A N/A N/A N/A N/A	160 350 510 259,919 2,805 N/A 1,286 800 1,448 3,219 417 N/A	195 426 621 277,014 3,033 N/A 1,292 815 1,434 3,440 540 N/A	135 341 476 242,605 2,785 N/A 1,064 779 1,337 3,291 502 N/A	490 1,117 1,607 779,538 8,623 N/A 3,642 2,394 4,219 9,950 1,459 N/A 30,287
QUALIFIED HUMAN SERVICE ORGANIZ 91 - Garten Foundation 92 - Rockwest Total  Cherriots Local Total  REGIONAL EXPRESS ROUTES 11X - Wilsonville / Salem Express 22X - Grand Ronde / Salem Express 20X - Woodburn / Salem Express 20X - N. Marion Co. / Salem Express 30X - Santiam / Salem Express 40X - Polk County / Salem Express 50X - Dallas / Salem Express Former Demand-Response Services Total  REGIONAL FLEX ZONES Polk County Flex	225 255 480 248,527 2,999 1,311 N/A N/A N/A N/A N/A N/A 10,404	301 326 627 282,243 3,312 1,705 N/A N/A N/A N/A N/A N/A 11,881	305 341 646 263,484 3,408 1,515 N/A N/A N/A N/A N/A 10,882	831 922 1,753 794,254 9,719 4,531 N/A N/A N/A N/A N/A 18,917 33,167	160 350 510 259,919 2,805 N/A 1,286 800 1,448 3,219 417 N/A 9,975	195 426 621 277,014 3,033 N/A 1,292 815 1,434 3,440 540 N/A 10,554	135 341 476 242,605 2,785 N/A 1,064 779 1,337 3,291 502 N/A 9,758	490 1,117 1,607 779,538 8,623 N/A 3,642 2,394 4,219 9,950 1,459 N/A 30,287
QUALIFIED HUMAN SERVICE ORGANIZ 91 - Garten Foundation 92 - Rockwest Total  Cherriots Local Total  REGIONAL EXPRESS ROUTES 1X - Wilsonville / Salem Express 2X - Grand Ronde / Salem Express 10X - Woodburn / Salem Express 20X - N. Marion Co. / Salem Express 30X - Santiam / Salem Express 40X - Polk County / Salem Express 50X - Dallas / Salem Express Former Demand-Response Services Total  REGIONAL FLEX ZONES Polk County Flex  Cherriots Regional Total	225 255 480 248,527 2,999 1,311 N/A N/A N/A N/A N/A 10,404	301 326 627 282,243 3,312 1,705 N/A N/A N/A N/A N/A 11,881	305 341 646 263,484 3,408 1,515 N/A N/A N/A N/A N/A 10,882	831 922 1,753 794,254 9,719 4,531 N/A N/A N/A N/A N/A 33,167	160 350 510 259,919 2,805 N/A 1,286 800 1,448 3,219 417 N/A 9,975	195 426 621 277,014 3,033 N/A 1,292 815 1,434 3,440 540 N/A 10,554	135 341 476 242,605 2,785 N/A 1,064 779 1,337 3,291 502 N/A 9,758	490 1,117 1,607 779,538 8,623 N/A 3,642 2,394 4,219 9,950 1,459 N/A 30,287
QUALIFIED HUMAN SERVICE ORGANIZ 91 - Garten Foundation 92 - Rockwest Total  Cherriots Local Total  REGIONAL EXPRESS ROUTES 11X - Wilsonville / Salem Express 22X - Grand Ronde / Salem Express 10X - Woodburn / Salem Express 20X - N. Marion Co. / Salem Express 30X - Santiam / Salem Express 40X - Polk County / Salem Express 50X - Dallas / Salem Express Former Demand-Response Services Total  REGIONAL FLEX ZONES Polk County Flex  Cherriots Regional Total	225 255 480 248,527 2,999 1,311 N/A N/A N/A N/A 10,404 1,312 11,716	301 326 627 282,243 3,312 1,705 N/A N/A N/A N/A 11,881 1,108	305 341 646 263,484 3,408 1,515 N/A N/A N/A N/A N/A 10,882 886 11,768	831 922 1,753 794,254 9,719 4,531 N/A N/A N/A N/A N/A 33,167 3,306 36,473	160 350 510 259,919 2,805 N/A 1,286 800 1,448 3,219 417 N/A 9,975	195 426 621 277,014 3,033 N/A 1,292 815 1,434 3,440 540 N/A 10,554	135 341 476 242,605 2,785 N/A 1,064 779 1,337 3,291 502 N/A 9,758	490 1,117 1,607 779,538 8,623 N/A 3,642 2,394 4,219 9,950 1,459 N/A 30,287 2,633
QUALIFIED HUMAN SERVICE ORGANIZ 91 - Garten Foundation 92 - Rockwest Total  Cherriots Local Total  REGIONAL EXPRESS ROUTES 11X - Wilsonville / Salem Express 22X - Grand Ronde / Salem Express 10X - Woodburn / Salem Express 20X - N. Marion Co. / Salem Express 20X - Santiam / Salem Express 20X - Polk County / Salem Express 50X - Polk County / Salem Express Former Demand-Response Services Total  REGIONAL FLEX ZONES Polk County Flex Cherriots Regional Total  SHOP AND RIDE Dial-a-Ride	225 255 480 248,527 2,999 1,311 N/A N/A N/A N/A 10,404 1,312 11,716	301 326 627 282,243 3,312 1,705 N/A N/A N/A N/A 11,881 1,108 12,989	305 341 646 263,484 3,408 1,515 N/A N/A N/A N/A N/A 10,882 886 11,768	831 922 1,753 794,254 9,719 4,531 N/A N/A N/A N/A N/A N/A 33,167 3,306 36,473	160 350 510 259,919 2,805 N/A 1,286 800 1,448 3,219 417 N/A 9,975	195 426 621 277,014 3,033 N/A 1,292 815 1,434 3,440 540 N/A 10,554 919 11,473	135 341 476 242,605 2,785 N/A 1,064 779 1,337 3,291 502 N/A 9,758 804 10,562	490 1,117 1,607 779,538 8,623 N/A 3,642 2,394 4,219 9,950 1,459 N/A 30,287 2,631 32,918
QUALIFIED HUMAN SERVICE ORGANIZ 91 - Garten Foundation 92 - Rockwest Total  Cherriots Local Total  REGIONAL EXPRESS ROUTES 1X - Wilsonville / Salem Express 2X - Grand Ronde / Salem Express 10X - Woodburn / Salem Express 20X - N. Marion Co. / Salem Express 30X - Santiam / Salem Express 50X - Polk County / Salem Express 50X - Dallas / Salem Express Former Demand-Response Services Total  REGIONAL FLEX ZONES Polk County Flex Cherriots Regional Total  SHOP AND RIDE Dial-a-Ride Shopper Shuttle	225 255 480 248,527 2,999 1,311 N/A N/A N/A N/A 10,404 11,312 11,716	301 326 627 282,243 3,312 1,705 N/A N/A N/A N/A 11,881 1,108 12,989	305 341 646 263,484 3,408 1,515 N/A N/A N/A N/A N/A 10,882 886 11,768	831 922 1,753 794,254 9,719 4,531 N/A N/A N/A N/A N/A 33,167 3,306 36,473	160 350 510 259,919 2,805 N/A 1,286 800 1,448 3,219 417 N/A 9,975 908 10,883	195 426 621 277,014  3,033 N/A 1,292 815 1,434 3,440 540 N/A 10,554  919 11,473	135 341 476 242,605 2,785 N/A 1,064 779 1,337 3,291 502 N/A 9,758 804 10,562	490 1,117 1,607 779,538 8,623 N/A 3,642 2,394 4,219 9,950 1,459 N/A 30,287 2,631 32,918
QUALIFIED HUMAN SERVICE ORGANIZ 91 - Garten Foundation 92 - Rockwest Total  Cherriots Local Total  REGIONAL EXPRESS ROUTES 1X - Wilsonville / Salem Express 2X - Grand Ronde / Salem Express 10X - Woodburn / Salem Express 20X - N. Marion Co. / Salem Express 30X - Santiam / Salem Express 50X - Polk County / Salem Express 50X - Dallas / Salem Express Former Demand-Response Services Total  REGIONAL FLEX ZONES Polk County Flex Cherriots Regional Total  SHOP AND RIDE Dial-a-Ride Shopper Shuttle	225 255 480 248,527 2,999 1,311 N/A N/A N/A N/A 10,404 1,312 11,716	301 326 627 282,243 3,312 1,705 N/A N/A N/A N/A 11,881 1,108 12,989	305 341 646 263,484 3,408 1,515 N/A N/A N/A N/A N/A 10,882 886 11,768	831 922 1,753 794,254 9,719 4,531 N/A N/A N/A N/A N/A N/A 33,167 3,306 36,473	160 350 510 259,919 2,805 N/A 1,286 800 1,448 3,219 417 N/A 9,975	195 426 621 277,014 3,033 N/A 1,292 815 1,434 3,440 540 N/A 10,554 919 11,473	135 341 476 242,605 2,785 N/A 1,064 779 1,337 3,291 502 N/A 9,758 804 10,562	490 1,117 1,607 779,538 8,623 N/A 3,642 2,394 4,219 9,950 1,459 N/A 30,287 2,631 32,918
QUALIFIED HUMAN SERVICE ORGANIZ 91 - Garten Foundation 92 - Rockwest Total  Cherriots Local Total  REGIONAL EXPRESS ROUTES 1X - Wilsonville / Salem Express 2X - Grand Ronde / Salem Express 10X - Woodburn / Salem Express 20X - N. Marion Co. / Salem Express 30X - Santiam / Salem Express 40X - Polk County / Salem Express 50X - Dallas / Salem Express Former Demand-Response Services Total  REGIONAL FLEX ZONES Polk County Flex  Cherriots Regional Total  SHOP AND RIDE Dial-a-Ride Shopper Shuttle Total	225 255 480 248,527 2,999 1,311 N/A N/A N/A N/A 10,404 11,312 11,716	301 326 627 282,243 3,312 1,705 N/A N/A N/A N/A 11,881 1,108 12,989	305 341 646 263,484 3,408 1,515 N/A N/A N/A N/A N/A 10,882 886 11,768	831 922 1,753 794,254 9,719 4,531 N/A N/A N/A N/A N/A 33,167 3,306 36,473	160 350 510 259,919 2,805 N/A 1,286 800 1,448 3,219 417 N/A 9,975 908 10,883	195 426 621 277,014  3,033 N/A 1,292 815 1,434 3,440 540 N/A 10,554  919 11,473	135 341 476 242,605 2,785 N/A 1,064 779 1,337 3,291 502 N/A 9,758 804 10,562	490 1,117 1,607 779,538 8,623 N/A 3,642 2,394 4,219 9,950 1,459 N/A 30,287 2,631 32,918
QUALIFIED HUMAN SERVICE ORGANIZ 91 - Garten Foundation 92 - Rockwest Total  Cherriots Local Total  REGIONAL EXPRESS ROUTES 1X - Wilsonville / Salem Express 2X - Grand Ronde / Salem Express 10X - Woodburn / Salem Express 20X - N. Marion Co. / Salem Express 30X - Santiam / Salem Express 40X - Polk County / Salem Express 50X - Dallas / Salem Express Former Demand-Response Services Total  REGIONAL FLEX ZONES Polk County Flex  Cherriots Regional Total  SHOP AND RIDE  Dial-a-Ride Shopper Shuttle Total  LIFT	225 255 480 248,527 2,999 1,311 N/A N/A N/A N/A 10,404 11,312 11,716	301 326 627 282,243 3,312 1,705 N/A N/A N/A N/A N/A 11,881 1,108 12,989 462 422 884	305 341 646 263,484 3,408 1,515 N/A N/A N/A N/A N/A 10,882 886 11,768	831 922 1,753 794,254 9,719 4,531 N/A N/A N/A N/A N/A 3,306 36,473 1,312 1,152 2,464	160 350 510 259,919 2,805 N/A 1,286 800 1,448 3,219 417 N/A 9,975 908 10,883	195 426 621 277,014  3,033 N/A 1,292 815 1,434 3,440 540 N/A 10,554  919 11,473	135 341 476 242,605 2,785 N/A 1,064 779 1,337 3,291 502 N/A 9,758 804 10,562 541 391 932	490 1,117 1,607 779,538 8,623 N/A 3,642 2,394 4,219 9,950 1,459 N/A 30,287 2,631 32,918
QUALIFIED HUMAN SERVICE ORGANIZ 91 - Garten Foundation 92 - Rockwest Total  Cherriots Local Total  REGIONAL EXPRESS ROUTES 1X - Wilsonville / Salem Express 2X - Grand Ronde / Salem Express 10X - Woodburn / Salem Express 20X - N. Marion Co. / Salem Express 30X - Santiam / Salem Express 50X - Polk County / Salem Express 50X - Dallas / Salem Express Former Demand-Response Services Total  REGIONAL FLEX ZONES Polk County Flex Cherriots Regional Total  SHOP AND RIDE  Dial-a-Ride Shopper Shuttle Total  LIFT ADA DD53	225 255 480 248,527 2,999 1,311 N/A N/A N/A N/A 10,404 11,312 11,716	301 326 627 282,243 3,312 1,705 N/A N/A N/A N/A 11,881 1,108 12,989	305 341 646 263,484 3,408 1,515 N/A N/A N/A N/A N/A 10,882 886 11,768	831 922 1,753 794,254 9,719 4,531 N/A N/A N/A N/A N/A 33,167 3,306 36,473	160 350 510 259,919 2,805 N/A 1,286 800 1,448 3,219 417 N/A 9,975 908 10,883	195 426 621 277,014  3,033 N/A 1,292 815 1,434 3,440 540 N/A 10,554  919 11,473	135 341 476 242,605 2,785 N/A 1,064 779 1,337 3,291 502 N/A 9,758 804 10,562	490 1,117 1,607 779,538 8,623 N/A 3,642 2,394 4,219 9,950 1,459

		Table 6.	Average Boa	ırdings / Da	У				
Route		FY17	7 Q4			FY18	Q4		Percent
	Apr 2017	May 2017	Jun 2017	Total	Apr 2018	May 2018	Jun 2018	Total	Change
(Service Days)	20	22	22	64	21	22	21	64	
LOCAL BUS SERVICE									
2 - Market / Brown	1,331.7	1,329.9	1,126.5	1,260.5	1,339.7	1,351.3	1,116.4	1,270.4	0.8%
3 - Portland Road	745.0	738.1	674.3	718.3	696.0	691.0	662.9	683.4	-4.9%
4 - State Street	305.0	329.2	292.9	309.1	335.2	357.6	311.4	335.1	8.4%
5 - Center Street	1,143.5	1,181.6	1,118.1	1,147.9	1,150.7	1,176.4	1,072.1	1,133.7	-1.2%
6 - Mission / Fairview Industrial	274.4	275.5	303.1	284.7	274.4	246.9	252.1	257.6	-9.5%
7 - Mission / State	290.1	303.7	278.5	290.8	267.7	261.3	247.1	258.8	-11.0%
8 - 12th / Liberty	440.8	509.6	459.6	470.9	457.0	456.5	406.9	440.4	-6.5%
9 - Cherry / River Road	471.0	475.6	448.3	464.8	454.0	479.4	442.3	458.9	-1.3%
11 - Lancaster / Verda	2,148.3	2,214.8	2,010.4	2,123.7	2,115.4	2,131.5	1,942.3	2,064.1	-2.8%
12 - Hayesville Drive 13 - Silverton Road	86.6 459.1	85.6 491.0	76.5 438.6	82.8 463.0	80.0 498.6	83.4 493.9	76.5 462.0	80.0 485.0	-3.3% 4.7%
14 - Windsor Island Road	93.7	106.4	94.9	98.5	108.6	113.4	97.7	106.7	8.3%
15X - Airport Rd Park and Ride Express	135.2	122.7	113.0	358.6	N/A	N/A	97.7 N/A	N/A	0.5% N/A
16 - Wallace Road	129.8	150.1	128.1	136.2	149.2	148.0	152.1	149.8	9.9%
17 - Edgewater Street	636.3	645.2	626.5	636.0	645.0	648.1	621.7	638.4	0.4%
18 - 12th / Liberty	392.7	403.4	400.2	398.9	401.6	411.6	398.6	404.1	1.3%
19 - Broadway / River Road	1,418.4	1,450.6	1,407.2	1,425.6	1,429.2	1,434.4	1,353.8	1,406.3	-1.4%
21 - South Commercial	1,362.1	1,443.5	1,422.2	1,410.7	1,342.0	1,419.9	1,312.0	1,359.0	-3.7%
22 - Library Loop	54.5	41.5	51.0	48.8	48.5	72.4	70.3	63.9	30.8%
23 - Lansing / Hawthorne	131.7	138.1	125.7	131.8	152.0	151.8	138.5	147.5	11.9%
24 - State / Lancaster	291.9	307.7	307.9	302.8	325.6	338.4	313.1	325.9	7.6%
26 - Glen Creek / Orchard Heights	N/A	N/A	N/A	N/A	38.5	48.4	34.4	40.6	N/A
27 - Glen Creek / Eola	N/A	N/A	N/A	N/A	44.1	47.5	45.6	45.8	N/A
Total	12,341.1	12,744.0	11,903.5	12,329.2	12,352.8	12,563.3	11,530.0	12,155.2	-1.4%
LOCAL ON-DEMAND									
West Salem Connector	61.3	56.7	43.7	53.7	N/A	N/A	N/A	N/A	N/A
		30.7	45.7	33.7	1477	1477	1071	1477	1477
QUALIFIED HUMAN SERVICE ORGANIZA									
91 - Garten Foundation	11.3	13.7	13.9	13.0	7.6	8.9	6.4	7.7	-41.0%
92 - Rockwest	12.8	14.8	15.5	14.4	16.7	19.4	16.2	17.5	21.1%
Total	24.0	28.5	29.4	27.4	24.3	28.2	22.7	25.1	-8.3%
Cherriots Local Total	12,426.4	12,829.2	11,976.5	12,410.2	12,377.1	12,591.5	11,552.6	12,180.3	-1.9%
e.re.r.oto 200a. rota.	12,420.4	72,023.2	77,570.5	12,410.2	12,377.1	12,331.3	11,552.0	12,100.3	1.570
REGIONAL EXPRESS ROUTES									
1X - Wilsonville / Salem Express	150.0	150.5	154.9	151.9	133.6	137.9	132.6	134.7	-11.3%
2X - Grand Ronde / Salem Express	65.6	77.5	68.9	70.8	N/A	N/A	N/A	N/A	N/A
10X - Woodburn / Salem Express	N/A	N/A	N/A	N/A	61.2	58.7	50.7	56.9	N/A
20X - N. Marion Co. / Salem Express	N/A	N/A	N/A	N/A	38.1	37.0	37.1	37.4	N/A
30X - Santiam / Salem Express	N/A	N/A	N/A	N/A	69.0	65.2	63.7	65.9	N/A
40X - Polk County / Salem Express	N/A	N/A	N/A	N/A	153.3	156.4	156.7	155.5	N/A
50X - Dallas / Salem Express	N/A	N/A	N/A	N/A	19.9	24.5	23.9	22.8	N/A
Former Demand-Response Services	304.7	312.0	270.9	295.6	N/A	N/A	N/A	N/A	N/A
Total	520.2	540.0	494.6	518.2	475.0	479.7	464.7	473.2	-8.7%
REGIONAL FLEX ZONES									
Polk County Flex	65.6	50.4	40.3	51.7	43.2	41.8	38.3	41.1	-20.4%
•									
Cherriots Regional Total	585.8	590.4	534.9	569.9	518.2	521.5	503.0	514.3	-9.7%
SHOP AND RIDE									
Dial-a-Ride	20.8	21.0	19.7	20.5	24.9	25.9	25.8	25.5	24.4%
Shopper Shuttle	18.0	19.2	16.9	18.0	18.5	19.2	18.6	18.8	4.4%
Total	38.8	40.2	36.6	38.5	43.4	45.1	44.4	44.3	15.1%
LIFT									
ADA	245.0	250.6	250.5	248.8	245.1	240.2	245.7	243.6	-2.1%
DD53	309.4	323.5		318.1	307.9	313.9	306.0	309.3	-2.1% -2.8%
	554.4								
Total	554.4	574.1	571.0	566.9	553.0	554.1	551.7	553.0	-2.5%

Percent Change  .5 0.7 .8 4.9 .8 7.9 .0 -1.4 .4 -13.0 .7 -10.1 .2 -5.7 .9 -1.0 .0 -6.7 .4 -3.1 .1 32.3 .9 8.2 .7 .4 N .8 -1.8 .5 0.5 .2 -1.4 .6 -3.8
5.5 0.7 .8 -4.9 .8 7.9 .0 -1.4 .4 -13.0 .7 -10.1 .2 -5.7 .9 -1.0 .0 -6.7 .4 -3.1 .1 32.3 .9 8.2 .4 N .9 14.1 .8 -1.8 .5 0.5 .2 -1.4 .6 -3.8
.8
.8
.8
.8 7.9 .0 -1.4 .4 -13.0 .7 -10.1 .2 -5.7 .9 -1.0 .0 -6.7 .4 -3.1 .1 32.3 .9 8.2 .4 N .9 14.1 .8 -1.8 .5 0.5 .2 -1.4 .6 -3.8
.0 -1.4 .4 -13.0 .7 -10.1 .2 -5.7 .9 -1.0 .0 -6.7 .4 -3.1 .1 32.3 .9 8.2 .4 N .9 14.1 .8 -1.8 .5 0.5 .2 -1.4 .6 -3.8
.4 -13.0 .7 -10.1 .2 -5.7 .9 -1.0 .0 -6.7 .4 -3.1 .1 32.3 .9 8.2 .7 -8 .8 -1.8 .5 0.5 .2 -1.4 .6 -3.8
.7 -10.1 .2 -5.7 .9 -1.0 .0 -6.7 .4 -3.1 .1 32.3 .9 8.2 .4 N .9 14.1 .8 -1.8 .5 0.5 .2 -1.4 .6 -3.8
.2 -5.7 .9 -1.0 .0 -6.7 .4 -3.1 .1 32.3 .9 8.2 .4 N .9 14.1 .8 -1.8 .5 0.5 .2 -1.4 .6 -3.8
.9 -1.0 .0 -6.7 .4 -3.1 .1 32.3 .9 8.2 .4 N .9 14.1 .8 -1.8 .5 0.5 .2 -1.4 .6 -3.8
.0 -6.7 .4 -3.1 .1 32.3 .9 8.2 .4 N .9 14.1 .8 -1.8 .5 0.5 .2 -1.4 .6 -3.8
.4 -3.1 .1 32.3 .9 8.2 /A N .9 14.1 .8 -1.8 .5 0.5 .2 -1.4
.9 8.2 'A N .9 14.1 .8 -1.8 .5 0.5 .2 -1.4 .6 -3.8
/A N9 14.1 .8 -1.8 .5 0.5 .2 -1.4 .6 -3.8
.9 14.1 .8 -1.8 .5 0.5 .2 -1.4 .6 -3.8
.8 -1.8 .5 0.5 .2 -1.4 .6 -3.8
.5 0.5 .2 -1.4 .6 -3.8
.2 -1.4 .6 -3.8
.6 -3.8
.9 -25.5
.9 11.9
.3 7.4
.2 N
.5 N
-1.6
/A N
Α ΙΝ
.7 -59.5
.6 8.7
.6 -29.7
.9 0.2
.5 0.2
.7 -11.6
/A N
.4 N/A
.9 N/A
.9 N/A
.4 N/A
N/A
.3 24.4
2
.6 -22.0
.6 -22.0
.6 -22.0
.7 17.7
.6 -5.2
.6 -5.2 .1 -24.8
.6 -5.2 .1 -24.8
.6 -5.2 .1 -24.8
.6 -5.2 .1 -24.8 .8 -14.1
7. 8. 5. 8. 4. 2. 5. 0.



Agenda Item I.d

**To:** Board of Directors

**From:** Michiel Majors, Safety and Loss Control Specialist

Paula Dixon, Director of Administration

**Thru:** Allan Pollock, General Manager

**Date:** August 23, 2018

**Subject:** Board Best Practices Self-Assessment

#### **ISSUE**

Shall the Board receive and review the SDAO Consultant's Impressions and Recommendations Report?

#### **BACKGROUND AND FINDINGS**

At the August 13, 2018 Work Session, Rob Mills, Consultant with Special Districts Association of Oregon, led the Board in conducting a Board Practices Assessment (BPA) for the District. The assessment is a consulting service offered by SDAO at no charge and qualifies the district for a 4% insurance premium credit.

The BPA was conducted in a 90-minute on-site meeting with the board. It was a facilitated self-assessment discussion and format designed to help the board improve their effectiveness in six Key Performance Areas that make the difference between high risk and low risk districts. The six performance areas include Board Duties and Responsibilities, Operational Compliance, Budget and Finance, Customer Relations, Personnel Administration and Policies and Procedures.

Attached is a follow-up summary of their self-assessment along with the facilitator's notes from the meeting and recommendations for improvement. No specific recommendations surfaced in the Assessment process and no specific consultant recommendations are offered at this time.

#### **FINANCIAL IMPACT**

None

# **RECOMMENDATION**

Receive and review.

# **PROPOSED MOTION**

None. For Information Only.



## SPECIAL DISTRICT BOARD PRACTICES ASSESSMENT

### CHERRIOTS TRANSPORTATION DISTRICT August 13, 2018

Board: Robert Krebs; Steve Evans; Doug Rogers; Marcia Kelley; Colleen Busch; Kathy Lincoln; Jerry Thompson; Mgr: Allan Pollack

KEY PERFORMANCE AREAS		RATING		ASSESSMENT		
	Good	Caution	Danger			
Board Duties and Responsibilities						
Adherence to standards of good stewardship				The Board feels their stewardship is "pretty good" citing district finances that are not "overextended", their engagement with the community and government agencies, care of facilities and maintenance of buses, their continual efforts to make services more efficient, and the positive perception the public has of the district and its services.		
Demonstration of good governance practices				This is a self-described "good board" whose members "are not unreasonable" and "want to go in the same direction". Meetings are well run, decisions carefully thought out, and ethical and legal guidelines are carefully observed in the organization.		

Operational Compliance		
Overall regulatory compliance		"The GM keeps us up on things" and "we do everything required by regulations" according to Board members who credit staff for the awards received by the district for quality audits. Noted about a year ago as an area that needs attention is the contractor bid process – a work in progress, say Board members.
Timeliness of compliance reporting		The Board adheres to the simple principle of "no report, no revenue" in keeping with reporting timelines. No problems are noted in this area.
Potential compliance challenges		Board members feel they are in control of on-going compliance challenges involving committee work on HB 2014 and closing the gap in pension funding.
Budget and Finance		
Consistency in budgeting to meet needs		The Board maintains a sound contingency fund and "no big adjustments are needed" in the year-to-year budgeting. Board members feel they do a "really good job of balancing income with outgo" and avoid major fund changes.
Soundness of financial practices		The district's practice is to "live within our means" and maintain consistency in the level of service through the years. The Board anticipates a new tax will provide a stable revenue source for additions to the system.

Customer Relations		
Management of service problems		Board members emphasize good communication and responsiveness as keys to the district's process for managing customer complaints – "We are approachable." Positive results from customer service training can be seen in even casual observations of driver behavior.
Improvements to customer service		As one of the district's on-going technological improvements, the Intelligent Transportation System will provide customer computer capability for bus service monitoring and scheduling.
Personnel Administration		
Staff morale and work climate		Board members report being"impressed" by driver courtesy and helpfulness with customers and feel the overall work climate is positive and productive. Efforts are made to maintain a healthy, engaged workforce with employee appreciation events and personal wellness programs.
Management of employee performance		The Board follows an established format for annual, documented performance reviews of the GM. Reviews are conducted following a similar protocol throughout the organization.
Alignment of positions with work assignments		Strides have been made in the last two years in clarifying position descriptions – "an arduous process", according to Board members, conducted by an outside firm.

Policies and Procedures		
Soundness of administrative policies		In what is described as a "pretty straightforward
Consistency between work practices and policies		process", the Board is actively engaged in on-going review and updating of policies and procedures and enlists their attorney to monitor their work to ensure
Efficiency of staff and work systems		legal consistency and compliance.

**DATE:** August 15, 2018

TO: Michiel Spence-Majors

Safety and Loss Control Specialist Cherriots Transportation District

**SUBJECT:** Consultant's Impressions and Recommendations

Cherriots Transportation District Board Practices Assessment

Conducted August 13, 2018

FROM: Rob Mills

**SDAO Consulting Services** 

It was a pleasure meeting with your board members and conducting the Board Practices Assessment for your district. Accompanying this memo is your board's **Assessment Summary**. I trust you will find that it accurately reflects what was discussed and that it paves the way for continued discussion and follow-up actions as appropriate.

Your **Consultant's Impressions and Recommendations** are outlined below. We discussed in our meeting the importance of reviewing these documents at your next board meeting and taking action on "flags". SDAO will do a 60/90 day follow-up to check progress and offer additional consulting support if desired. Again, please extend to your board members my sincere thanks for participating in the Board Practices Assessment.

#### **Impressions**

Cherriots Transportation District is overseen by a board comprised of dedicated, engaged members who place high value on providing the best possible service for their community. The district's well-managed organization has close ties to the community and is responsive to the needs of its customers. Board members enjoy good working relationships with each other, allowing room for disagreement on issues "without storming off in a huff". Positive work relationships appear to extend also to the management team, staff, and union workforce. Board members' strong commitment to community is evident in their shared concerns about policy issues such as the role of public transportation in reducing traffic congestion and the availability of transit in the event of natural disasters.

#### **Recommendations**

No specific recommendations surfaced in the Assessment process and no specific consultant recommendations are offered at this time.



Agenda Item K

**To:** Board of Directors

**From:** Allan Pollock, General Manager

**Date:** August 23, 2018

**Subject:** Board Member Committee Report

#### **ISSUE**

Shall the Board report on their committee participation and meetings attended?

#### **BACKGROUND AND FINDINGS**

Board members are appointed to local, regional, or national committees. Board members also present testimony at public hearings on specific issues as the need arises. After these meetings, public hearings, or other activities attended by individual members on behalf of SAMTD, time will be scheduled for an oral report/update. The following activities have designated board member representation:

<u>Board/Committee</u>	<u>Director(s)</u>
Special Transportation Fund Advisory Committee (STFAC)	P: Director Jerry Thompson A: Director Colleen Busch
Mid-Willamette Area Commission on Transportation (MWACT)	P: Director Marcia Kelley A: Director Kathy Lincoln
Mid-Willamette Valley Council of Governments (MWVCOG)	P: President Robert Krebs A: Director Jerry Thompson
Salem-Keizer Area Transportation Study Policy Committee (SKATS)	P: Director Kathy Lincoln A: Director Colleen Busch
Oregon Metropolitan Planning Organization Consortium (OMPOC)	P: Director Kathy Lincoln A: Director Colleen Busch

#### **FINANCIAL IMPACT**

None

#### **RECOMMENDATION**

Receive and File

#### **PROPOSED MOTION**

None